

2024

Environmental report and product declaration 2022



ESU-services Ltd.



Environmental report and product declaration 2022




Photo: ESU-services new office rooms located in the Rheinstrasse, Schaffhausen

Authors

Niels Jungbluth; Catarina Rocha

Imprint

Citation Niels Jungbluth; Catarina Rocha (2024) Environmental report and product declaration 2022.

ESU-services Ltd., Schaffhausen, Switzerland, https://esu-services.ch/news/reporting/

ESU-services Ltd., fair consulting in sustainability

Vorstadt 10, CH-8200 Schaffhausen

Contact www.esu-services.ch

Phone 0041 44 940 61 32

jungbluth@esu-services.ch

ESU-services Ltd. was founded in 1998. Its core objectives are consulting, coaching, training, and research in the fields of life cycle assessment (LCA), carbon footprints, water footprint in the sectors energy, civil engineering, basic minerals, chemicals, packaging, telecommunication, food and lifestyles. Fairness, independence, and transparency are substantial characteristics of our consulting philosophy. We work in an issue-related manner and accomplish our analyses without prejudice. We document our studies and work transparently and comprehensibly. We offer fair and competent consultation, which makes it possible for clients to control and continuously improve their environmental performance. The company has worked for various national and international companies, associations, and authorities. In some areas, team members of ESU-services performed pioneering work such as development and operation of web-based LCA databases or quantifying environmental impacts of food and lifestyles.

All content provided in this report is copyrighted, except when noted otherwise. Such information must not be copied or distributed, in whole or in part, without prior written consent of ESU-services Ltd. or the customer. This report is provided on the website www.esu-ser-vices.ch and/or the website of the customer. A provision of this report or of files and information from this report on other websites is not permitted. Any other means of distribution, even in altered forms, require the written consent. Any citation naming ESU-services Ltd. or the authors of this report shall be provided to the authors before publication for verification.

Information contained herein have been compiled or arrived from sources believed to be reliable. Nevertheless, the authors or their organizations do not accept liability for any loss or damage arising from the use thereof. Using the given information is strictly your own responsibility.

23.04.24 10:54

https://esuservices-

my.sharepoint.com/personal/jungbluth_esuservices_onmicrosoft_com/Documents/ESU-intern/908 Eigener Umweltbericht/Berichte/2023/ESU-services-2023-EnvironmentalReport-EPD-2022.docx

About us

Copyright

Liability Statement

Version

Abstract

Sustainability is at the core of our consulting activities. With this report, our customers are informed about the measures we take to reduce the environmental footprint of our own consulting services. Furthermore, we show how we work to improve our social and economic sustainability.

In this report, the environmental impacts of our services are calculated and shown in an environmental product declaration (EPD). Business trips are a decisive factor affecting the impacts of individual projects. Therefore, they are calculated separately from the general impacts of the service. Another key factor, which is seldom considered in this type of reporting, is the insurances (pension, accidents) we provide to our employees.

Using this data basis, we can also report the full environmental impacts of our services after finalization of a project.

Train travel is our preferred means of transportation, for both national and international business trips. If it is necessary to use a car, we rely on the car-sharing organization Mobility. Airplane trips and other emissions are not compensated to avoid offering disadvantageous incentives.

Our suppliers are also chosen based on their sustainable performance. For example, we use Fair-phones and either recycled or FSC-certified paper. We use naturemade star certified electricity "CleanSolution StarFlex" provided by SH power, our local provider.

The Corona crisis changed our work style considerably and since then, home office or mobile office form an important part of our working location. We offer all staff members the opportunity to work part time in order support families and work-life balance. Salaries are based on talent and not influenced by age or gender. Additionally, we actively discourage structural overtime.

We actively support our customers in developing sustainable business practices. There are special consultancy rates for NGOs. Furthermore, we support all types of <u>media with scientific sound information</u> on life cycle assessment results.

Kurzfassung

Die Schonung der natürlichen Ressourcen und eine nachhaltige Wirtschaftsweise stehen nicht nur im Mittelpunkt unserer Beratungsangebote. Auch für die Führung unseres Unternehmens sind dies wichtige Massstäbe.

Im vorliegenden Umweltbericht werden die Umweltbelastungen, der durch uns angebotenen Dienstleistungen, unter Berücksichtigung aller relevanten Aspekte untersucht. Im Bericht werden dazu die wichtigsten Verursacher der Umweltbelastungen aufgezeigt. Der Bericht dient dazu Verbesserungsmöglichkeiten festzulegen. Mit einer Umweltdeklaration können ausserdem die Umweltbelastungen für die angebotenen Dienstleistungen ausgewiesen werden.

Der Umweltbericht der ESU-services GmbH zeigt, dass die jetzt verursachten Umweltbelastungen pro Beratungsstunde vor allem über Geschäftsreisen beeinflusst werden können. Nach Möglichkeit versuchen wir alle Reisen in Europa mit der Bahn durchzuführen. Für unbedingt notwendige Autofahrten gibt es eine Mitgliedschaft beim Carsharing «Mobility». Flugreisen und andere CO₂-Emissionen werden nicht kompensiert, um falsche Anreize zu vermeiden.

Andere Faktoren wie die Höhe des Energie- und Wasserverbrauchs und Infrastruktur sind nur begrenzt beeinflussbar. Für unseren Strombedarf kaufen wir eine entsprechende Menge Ökostrom, die mit dem naturemade star Label zertifiziert wurde, bei unserem lokalen Versorger SH Power ein.

Für die Rentenversicherung ist ESU-services Mitglied bei der Versicherung "Abendrot", die eine nachhaltige Anlagepolitik betreibt.

Das Pendeln hängt vom Wohnort der Mitarbeiter ab und ist damit auch eine individuelle Entscheidung. Seit der Corona Krise arbeiten wir deutlich mehr im Homeoffice und per Videokonferenzen und reduzieren so die Anzahl bzw. Distanzen für Arbeitswege und Geschäftsreisen.

Wir unterstützen unsere Kunden bei der Reduktion von Umweltbelastungen. NGO's wird bei Projekten ein zusätzlicher Rabatt gewährt. Ferner unterstützen wir qualitativ hochstehenden Journalismus in einer Vielzahl von Beiträgen für verschiedene Medien.

Contents

AB	STRACT	I					
KURZFASSUNG							
CONTENTS							
AB	IV						
1	1 ABOUT ESU-SERVICES LTD.						
2	ENVIRONMENTAL PRODUCT DECLARATION	5					
2.1	Methodology	5					
2.2	Goal	5					
2.3	Scope and system description	5					
	2.3.1 Functional unit	5					
	2.3.2 System boundaries	5					
	2.3.3 Offsetting / compensation of CO ₂ -emissions	6					
	Life cycle inventory analysis (LCI)	8					
2.5	Life cycle impact assessment	10					
	2.5.1 Category indicators according to environmental footprint method2.5.2 Carbon footprint	10 12					
	2.5.3 Total environmental impacts according to ecological scarcity method	12					
	2.5.4 Indicator results for use of resources and waste	13					
2.6	Discussion of results	13					
3	OUR COMMITMENT TO SUSTAINABILITY	14					
4	YOUR PARTNER ESU-SERVICES LTD.	17					
4.1	Experienced project team	17					
	4.1.1 Dr. Niels Jungbluth, chief executive officer (CEO)	17					
	4.1.2 Maresa Bussa, project manager	17					
	4.1.3 Christoph Meili, project manager	18					
	4.1.4 Martin Ulrich, project manager4.1.5 Samuel Solin, project manager	18 18					
4.2	Global Partner Network	19					
5	BIBLIOGRAPHY	20					

Abbreviations

	Deutsch	English
CH	Schweiz	Switzerland
EPD	Umweltproduktdeklaration	Environmental Product Declaration
ISO	Internationale Organisation für Normung	International Organization for Standardization
LCA	Ökobilanz	Life Cycle Assessment
GWP	Klimaänderungspotential	Global Warming Potential
PCR	Produktkategorie-Regeln	Product Category Rules
RER	Europa	Europe
SH	Schaffhausen	Schaffhausen
UBP	Umweltbelastungspunkte	Eco-points
PEF	Ökologischen Fußabdruck für Produkte	Product environmental footprint

1 About ESU-services Ltd.

The manager and owner of ESU-services, Niels Jungbluth started working on life cycle assessment (LCA) in 1994. ESU-services Ltd. was founded in 1998. Its core business is research, consulting, review, and training in the field of Life Cycle Assessment (LCA). This methodology investigates the environmental aspects of products and services from cradle to grave, from resource extraction to manufacturing, use, and end-of-life treatment. We also work with related methods such as carbon footprinting and Input-Output-Analysis.

Fairness, independence, and transparency are the main characteristics of our consulting philosophy. We work in an issue-related manner and carry out our analyses without prejudice. We document our studies and our work in a transparent and comprehensive manner. We offer fair and competent consultation, which enables our clients to control and continuously improve their environmental performance.

ESU-services covers several economic sectors such as energy, basic minerals, metals and chemicals, biomass, transportation, waste management, information technology, food, and lifestyles. ESU-services also contributes to the development of impact assessment methods such as ecological scarcity method. Since 2007, ESU-services has been the Regional SimaPro Competence Centre of Switzerland, Germany, Austria, and Liechtenstein.

The range of services offered by ESU-services GmbH comprises the following core areas:

- Project management in ground-breaking life cycle assessment projects such as ecoinvent and the "Life Cycle Assessment of Energy Products".
- LCA case studies on energy systems, biofuels, food, packaging, lifestyles, transport, electronics, materials, construction products, and many other sectors¹.
- Environmental extended input-output analysis.
- Other methods such as CO₂-balances (carbon footprint) and water balances, environmental footprint, energy analyses, ecological footprint, biodiversity footprint, or transport balances.
- Material and substance flow analyses (MFA and SFA).
- Balance of a company's total emissions including the flow of goods (organizational life cycle assessment).
- Consulting on life cycle and supply chain management.
- Environmental declarations and validation of EPDs (environmental product declaration).
- Product Environmental Profile (PEP) and verifications.
- Development of Product Category Rules (PCR) for EPDs.
- Simplified web tools and Excel parameter models.
- Life cycle inventory analysis according to the ecoinvent methodology, e.g., for oil and gas products.
- Sales of own and third party life cycle inventory data for various areas of interest (e.g. food, chemicals or social life cycle assessment.
- Development of impact assessment methods, e.g. method of ecological scarcity (environmental impact points).
- Critical review according to ISO 14040, 44, 67 and validation/verification according to other standards.

Environmental report and product declaration 2022- 1 -

Download of further information regarding the LCA methodology and how to start a study on https://esu-services.ch/address/tender/

- Advice on the development of standards for life cycle assessment.
- Sales of and training for the world's leading LCA software SimaPro, the web-based LCA tool e-DEA, or the simplest LCA solution EarthSmart.
- Articles for scientific journals, review, editor for the Int J LCA.
- Education and training, lectures, support for journalists.
- Organization of workshops such as the life cycle assessment discussion forum.

See Tab. 1.1 for a list of the most recent and relevant projects conducted in the last year. A full list of about 380 project references can be found on the internet (www.esu-services.ch/projects/fulllist/).

Tab. 1.1 Selection of recent and relevant projects done by ESU-services in 2022

Year	Project title	Commissioned by
Since 1996	Presentations about the food production, consumption and environmental impacts	Various
Since 2000	Data-on-Demand: life cycle inventory database for energy, biomass, chemicals and other commodities	Own development
Since 1995	World LCA database for food consumption and production (agriculture, food processing, distribution, consumption)	Own development
Since 1999	Peer Reviews of papers	www.publons.com/researcher/488732/niels- jungbluth
Since 2001	Subject Editor "LCA for Energy Systems and Food Products"	The International Journal of LCA
Since 2006	Training and coaching in LCA and SimaPro	Various
Since 2007	SimaPro Competence Centre Switzerland, Germany, Austria and Liechtenstein	PRé Sustainability, NL
Since 2008	Member of the Scientific Committee and reviewer of abstracts and papers (Niels Jungbluth, PhD)	International Conference on Life Cycle Assessment of Foods
Since 2001	Key parameter models for labelling of electricity, heat, biomethane and cooling from renewable resources with the naturemade star certification	naturemade - Association for environmentally sound energy (VUE)
Since 2014	Individual verifier for the international EPD® System	On request
2019-2023	PROFUTURE: Microalgae Protein-Rich Ingredients for the Food And Feed of the Future	Horizon 2020
2022	Critical review: LCA of a medical device	Philips, FR
2022	Critical review: LCA of RFID inlays	Tageos, FR
2022	Critical review: LCA of bottle packages for fabric softener	Detergent producer
2022	Verification: LCA and EPD of CIGS solar panels by Midsummer AB	Miljögiraff, SE
2022	Critical review: Comparative LCA of UK lithium supply	E4tech, UK
2022	EPD of a hard foam sheet (verified)	Airex AG, CH
2022	Critical review, panellist: Comparative Carbon Footprint Assessment: Meat & meat substitutes	Valess, NL
2022	Critical review, chair: Comparative Carbon Footprint Assessment: Meat & Veg Beef Mince	Tesco, UK
2022	Verification and Critical Review: Life Cycle Assessment and EPD of District Heat	Hässleholm Miljö AB, SE
2022	LCA of hard foam sheets	Airex AG, CH
2022	Life Cycle Assessment of a medical product	Sulzer Mixpac AG, CH
2022	Life cycle assessment of Vietnamese coffee for the US market	Copper Cow Coffee, US
2022	Product Environmental Profile for ABB MCB - Miniature Circuit Breaker (verified)	ABB Stotz-Kontakt GmbH, DE
2022	Verification: LCA and EPD of Coloreel Instant Thread Colouring Unit (ITC-U)	Miljögiraff, SE
2022	Environmental impacts of holiday scenarios starting in Stuttgart and abroad including travel, accommodation and food	SWR
2022	Implementation of life cycle inventories of crude oil and natural gas extraction and supply for ecoinvent v3.9	ecoinvent Centre
2022	Critical review: LCA of polymers	Polykemi, SE
2022	Critical review: LCA of chemical product	Teijin Aramid B.V., NL
2022	Critical review: LCA of HDPE bottles	Kornit Digital LTD, IL
2022	Verification: EPD of Advanced Counter FAdC R2 Indoor equipment	Frauscher Sensortechnik GmbH, AT
2022	Verification: EPD of Wheel sensor RSR123 & Outdoor equipment	Frauscher Sensortechnik GmbH, AT
2022	Critical Review, chair: LCA of solvent and resin production from lignocellulosic biomass (GreenSolRes)	RWTH Aachen, DE
2022	LCA of laser cutting	Bystronic AG, CH
2022	LCA of milk packed in different containers	Sher Consulting, IL
2022	LCA of tap and mineral water in Germany. Key parameter model for tap water supply.	wvgw Wirtschafts- und Verlagsgesellschaft Gas und Wasser mbH, DE
2022	Swiss dietary recommendations: Scientific basis and statistical model	BLV
2022	LCA of waxes	Clariant

Besides the project activities, several trainings, lectures, and presentations have been provided by ESU-services in 2022.

Tab. 1.2 Overview on trainings, presentations and lectures provided by ESU-services in 2022

Speaker	Year	Title	Commissioner	Event		
Maresa Bussa	2022	Online training in LCA	ADM, DE and US	internal online training		
Maresa Bussa	2022	Online training in LCA and SimaPro	Hochschule Albstadt-Sigmaringen	internal online training		
Niels Jungbluth	2022	Schulung Ökobilanzen und nachhaltiges Bauen	sanu future learning ag sa	Lehrgang « Experte/in Gesundes und nachhaltiges Bauen		
Christoph Meili, liels Jungbluth	2022	Updated LCI for the supply of oil and gas	ecoinvent	ecoinvent v3.9 webinar		
Maresa Bussa	2022	Online training in LCA and SimaPro	Maschinenfabrik Reinhausen	internal online training		
Niels Jungbluth	2022	Life cycle assessment of novel plant products compared to animal products	LCA Foods 2022	13th International Conference on Life Cycle Assessment of Food 2022, Lima, Peru		
Maresa Bussa	2022	Life cycle assessment of microalgae as protein source : comparison of drying technologies	LCA Foods 2022	13th International Conference on Life Cycle Assessment of Food 2022, Lima, Peru		
Christoph Meili	2022	Umweltfreundlicher Konsum und Ökobilanzen	Grünliberale Uitikon	Konsumieren einfach anders		
Niels Jungbluth	2022	Environmental Impact of LCA consulting: The case of ESU-services	DF 81	LCA discussion forum		
Niels Jungbluth, Christoph Meili, Maresa Bussa	2022	LCI of methane emissions linked to oil and gas production	FSLCI	Webinar		
Niels Jungbluth	2022	LCI of methane emissions linked to oil and gas production	ESU-services	SimaPro Partner meeting		
Maresa Bussa	2022	Schulung SimaPro und Ökobilanzen	Dr. Oetker	interne Onlineschulung		
Maresa Bussa	2022	Online training in LCA and SimaPro	Ameropa	internal online training		
Maresa Bussa	2022	Online training in LCA and SimaPro	Tomas Bata University	internal online training		
Maresa Bussa	2022	Workshop on EPD and PEF	University Centre for Energy Efficient Buildings	internal online training		
Martin Ulrich	2022	Methodik der Ökobilanzierung	LANUV, NRW, DE	Fachgespräch zur Ökobilanz von Lebensmitteln		
Niels Jungbluth	2022	Life cycle assessment of novel plant products compared to animal products	LCIC	3rd Life Cycle Innovation Conference, Berlin		
Maresa Bussa	2022	Schulung SimaPro und Ökobilanzen	Siemens Energy Görlitz	interne Onlineschulung		
Niels Jungbluth	2022	Tree planting for carbon mitigation? Assessment options over the life cycle	80th LCA Discussion Forum	Biogenic carbon and climate change mitigation: silver bullet or flash in the pan'		
Niels Jungbluth	Nachhaltige Ernährungsempfehlungen für die Jungbluth 2022 Schweiz unter Berücksichtigung von Umwelt und Gesundheit		Agroscope, Zürich	12. Ökobilanz-Plattform Land und Ernährungswirtschaft: Ernährung und Umwelt: wie können wir uns gesund und umweltfreundlich ernähren?		
Maresa Bussa	2022	Online Training in LCA and SBTI	Alix Partners	internal online training		
Maresa Bussa	2022	Online training in LCA and SimaPro	Siemens Energy	internal online training		
Maresa Bussa	2022	Schulung SimaPro und Ökobilanzen	ABB Stotz-Kontakt	interne Onlineschulung		
Christoph Meili	2022	Umweltfreundlicher Konsum und Ökobilanzen	Literaturgymnasium Rämibühl	Vortrag Projektwoche		
Maresa Bussa	2022	Online training in LCA and SimaPro	GE Renewable Energy	internal online training		
Maresa Bussa	2022	Online training in LCA and SimaPro	Agrana AG	internal online training		
Christoph Meili	2022	Wie führt Klima- und Naturschutz zu mehr globaler Gerechtigkeit?	Kirche & Naturschutzverein Turbenthal&Wila	Klimagerechtigkeit jetzt!		
Maresa Bussa	2022	Online training in LCA and SimaPro	LM Wind Power A/S	internal online training		
Niels Jungbluth	2022	Ökobilanzen von fairtrade Produkten	Swiss Fair Trade	interne Onlineschulung		
Niels Jungbluth	2022	Überbewertete Regionalität: Worauf es bei der umweltfreundlichen Ernährung wirklich ankommt	Amt für Landschaft und Natur, Zürich	interne Onlineschulung		
Maresa Bussa	2022	Schulung SimaPro und Ökobilanzen	ABB, DE	interne Onlineschulung		

2 Environmental product declaration

2.1 Methodology

This implementation of an environmental product declaration is broadly based on the product category rules (PCR) for environmental science and engineering research and development services (PCR 2012). These PCR are based on ISO Standard 14025 for the implementation of environmental declarations (International Organization for Standardization (ISO) 2006a).

The PCR for "research and experimental development services in natural sciences and engineering" has not been updated since 2012 (due to lack of interest). Thus, it is not valid anymore and not available on the environdec webpage.

Deviating from the PCR, the latest versions of the indicators as described in the general programme instructions for the international system (EPD 2021) is used.

The life cycle assessment (LCA) method according to ISO 14072 was used to quantify the environmental impacts (International Organization for Standardization (ISO) 2014) for the whole organization. The impacts per consulting hour are recorded according to ISO 14040 (International Organization for Standardization (ISO) 2006b). This method is based on a life-cycle approach, whereby the environmental impacts of a product or organization are recorded and evaluated from the extraction of raw materials through production and use to the disposal phase (from cradle to grave).

No external review or verification of the report has been conducted to date. It is therefore currently an "Environmental Supplier Declaration according to ISO 14021" (International Organization for Standardization (ISO) 2016).

2.2 Goal

This environmental report examines the environmental impacts of the services we offer, considering as many relevant aspects as possible. The report identifies the main sources of environmental pollution. The purpose of the report is to inform our customers about environmental impacts caused by our services and identify potential areas for improvement. Our first annual environmental report was published in 2014.

2.3 Scope and system description

2.3.1 Functional unit

The functional unit of the EPD refers to 1 hour of consultancy services provided in 2022.

2.3.2 System boundaries

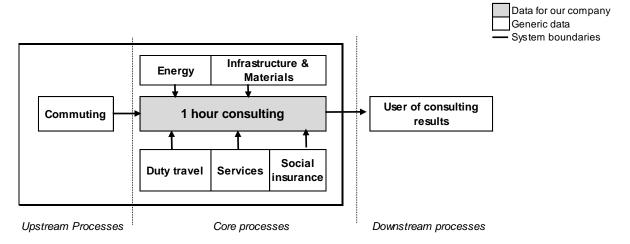
According to the product category rules used (PCR 2012), all environmentally relevant resource consumption and emissions for the investigated system are considered in the LCA as shown in Tab. 2.1. For the impact assessment, the latest implementation of the PEF method in SimaPro was used. A distinction is made between upstream and core processes. The standard "upstream processes" only include individual commuting, as this is not causally related to the service sold. All environmentally relevant processes used for core services are reported under the category "core processes".

In contrast to the requirements of the above-mentioned PCR, this life cycle assessment is prepared without cut-off criteria. This means that all processes are included, even if their contribution to the overall balance sheet is below a certain threshold. In addition, some processes, such as statutory social

insurance, are also included in the balance sheet, although this is not required under the underlying PCR. The reported burdens are therefore higher (see result in chapter 2.5) than is the case for balance sheets that are carried out exactly in accordance with this PCR.

- Upstream process:
 - Individual commuting (not paid by ESU-services)
- Core processes:
 - Energy consumption (electricity and heating)
 - Infrastructure and material consumption (share of buildings, water consumption, paper, IT and electronic equipment, tea, coffee, and monthly team meals)
 - Business trips including hotel accommodation and meals.
 - Social security funds and insurances
 - Purchased services (telecommunications, training, and accounting)
 - Disposal of waste and wastewater

Tab. 2.1 System description for calculating the organizational LCA (PCR 2012)



ESU-services trades with the software SimaPro and third-party databases such as ecoinvent, CarbonMinds database or SHDB (social hotspot database). There are no physical flows involved in this business (e.g., no CDs, etc.) and ESU does not gain ownership on the software and databases, but only distributes the codes to the customers. But, in principle this could also be considered as a purchased service, which is further delivered to our customers. So far there are no data available on the impacts of the software development. Thus, this issue is excluded from the EPD (and also not mentioned in the PCR).

2.3.3 Offsetting / compensation of CO₂-emissions

Today many companies use carbon offsetting, compensation, or neutralization as a means of environmental management. They even claim to be carbon neutral.

A carbon offset is a reduction in emissions of carbon dioxide or other greenhouse gases made to compensate for emissions made elsewhere. Offsets are measured in tonnes of carbon dioxide equivalent. One tonne of carbon offset represents the reduction of one tonne of carbon dioxide or its equivalent in other greenhouse gases.

There are service providers and projects on the market that allow offsetting of greenhouse gas emissions related to e.g., travel by air, car or any other activity. It is tempting to simply pay a small amount of money to offset all the emissions related to one's own activities and claim that the business is carbon neutral.

However, in our point of view this is a misleading approach that lacks purpose. It is also not supported by the underlying standards applied for this EPD.

We, as a global community, not only need to reduce greenhouse gas emissions to net zero, but also must immediately capture climate gases that are already in the atmosphere. This is not possible if each company or individual implements simple and cheap solutions or even tries to pass on the responsibility for their own shortcomings to others by purchasing offsets.

To slow down climate change, it is not sufficient to just burn fossil fuels more efficiently, it is necessary to completely stop using and burning them.

Further possible shortcomings of offsetting are:

- The reduction is achieved in the future and not today. So, it does not support the prevention of tipping points in climate change. Furthermore, it might be difficult to ensure that the future capture is really achieved. So, for example, a forest fire can destroy a newly planted tree and then no carbon capture will be achieved.
- The reduction is a theoretical value assuming that the compensation partner would have done
 business as usual (e.g., installing a natural gas heating instead of moving alone to an innovative
 technology like heat pumps or buying a fossil-driven car instead of a Tesla). But, this often does
 not reflect reality were also other incentives or politics would ask for such a change and the compensation money is just taken as one additional benefit.
- The storage time of carbon needs to be several thousands of years to avoid overstepping certain climate goals. Carbon capture and removal projects cannot always guarantee such a long-time frame.
- The owner of a heat pump, electric car or PV panel sells the declaration right to a compensation partner, but still profits from the green image of the installations in their premises (or might forget about accounting for the bought CO₂-pollution). Some users of products or services even might not know that emission reduction have already been sold to third parties.
- Rebound effects are not considered. A compensated cruise seems to be fine for the climate and thus more people tend to buy a fully unsustainable holiday package.
- The income from selling climate certificates cannot be spent immediately and compensation measures are initiated much later than the initial emission to be compensated took place. This is another thread for tipping points to be reached without taking immediate action on reducing greenhouse gas emissions.

With the option to offset, we tend to only improve the internal situation where the costs are higher than for the offset, e.g., by opting for a flight and missing the opportunity to travel by train, powered by green electricity. But, with climate compensation, the maximum reduction of total CO₂-emissions is limited to 50% which is not sufficient to reach climate goals.²

We think, paying money to other companies or individuals can be done as a voluntary measure, e.g., by supporting so-called Gold Standard projects that also bring social benefits. But, carbon offsets or climate certificates are not suitable as a substitute for one's own actions and should not be claimed in LCA or carbon footprint.

_

² https://www.esu-services.ch/fileadmin/download/jungbluth-2009-DF37-7.pdf

If emissions already occurred, it is helpful if these previous emissions are offset. However, if a decision must be made regarding future emissions: No climate certificate can undo one emitted ton of CO₂, regardless of if you offset it once, twice, or as many times as you want.

Many of the critics on carbon compensations are shared by other stakeholders.³ With these points in mind, ESU-services does not engage directly in carbon compensation measures, but we do our best to reduce our emissions as far as possible and help our customers to do the same.

2.4 Life cycle inventory analysis (LCI)

Available information and own data (such as electricity, heating, and water billing, etc.) were primarily used to model the core processes.

The data for business trips (transport, overnight stays, and meals) was extracted from the expense reports. Information on social insurance is taken from the annual financial statements for the company. Only the employer's contribution to the insurance is considered.

The consumption of coffee, tea, and paper was recorded according to receipts and our own estimates. The environmental impacts caused by the manufacture of computers and printers have been broken down to the assumed total service life of a device of 7 years.

The ESU database was used as background data for transport and materials (ESU-services 2024a). Data for the production of coffee, tea, meals, and provision of overnight stays are taken from the company's own database (ESU-services 2024b). For purchased services and social security, expenditure data is linked to data from the Swiss environmental-extended input-output table to calculate environmental impacts (Jungbluth et al. 2011). The modelling and evaluation were carried out in the LCA software SimaPro 2024.

Data for the electricity of the rented office were not yet available (and thus same data as in the last year are applied).

The complete life cycle inventory for the environmental report is shown in Tab. 2.2.

_

See e.g. https://www.worldwildlife.org/publications/wwf-position-and-guidance-on-voluntary-purchases-of-carbon-credits, https://olimatenetwork.org/wp-content/uploads/2022/11/CAN-position Carbon-offsetting Nov-2022.pdf

Tab. 2.2 Unit process raw data per year of consulting services provided by ESU-services Ltd. in 2022

	Name	Location	Infrastructur	Chit	environmental report, 2022	Uncertainty	StandardDe viation95%	GeneralComment
	Location InfrastructureProcess				ESU 0			
	Unit environmental report, 2022	ESU	0	а	1			
114	environmental report, EE-IOT 2022	ESU	0	а	0 705 - 2		4.05	MAAAAA DUUA OS)
Heat Electricity	natural gas, burned in boiler modulating >100kW electricity, low voltage, at grid	RER CH	0	MJ kWh	8.72E+3 9.47E+1	1	1.05	(1,1,1,1,1,1,BU:1.05); company data; from utility balance (2,3,1,1,3,5,BU:1.05); general electricity (staircase lighting); Kurt Peyer
2.000.101.5	electricity, low voltage, parameterized, at grid	KWM	0	kWh	1.89E+2	1	1.31	Nebenkosten (2,3,1,1,3,5,BU:1.05); electricity use in the office; SH Power
								Rechnungen (3,3,1,1,1,1,BU:1.05); Electricity consumption of internet server
	electricity, low voltage, certified electricity, at grid	CH	0	kWh	8.25E-1	1	1.12	provider; Metanet.ch
	Heat, waste	-	-	MJ	1.02E+3	1	1.31	(2,3,1,1,3,5,BU:1.05); calculated from electricity uses; own assumption
Building	building, multi-storey	RER	1	m3	4.38E-1	1	3.00	(1,2,1,1,1,1,BU:3); 80 years life time, room height incl. Floor area about 3m; own calculation
Paper	paper, recycling, no deinking, at plant	RER	0	kg	2.40E+0	1	1.30	(4,1,1,1,1,5,BU:1.05); Use of recycling paper for printers; Balance sheet
	paper, recycling, no deinking, at plant	RER	0	kg	6.06E+1	1	1.30	(4,1,1,1,1,5,BU:1.05); Use of toilet paper, recycling quality; own calculation assuming annual usage of 21kg of toilet paper per pax
Beverages and Mmeals	ground coffee, in PET/EVOH/PE-bag, at household	RER	0	kg	0	1	1.30	(4,1,1,1,1,5,BU:1.05); 1 person à 40%; 1 person à 80%; own calculation
	black tea, Darjeeling, conventional, at regional storage	DE	0	kg	1.56E+0	1	1.30	(4,1,1,1,5,BU:1.05); 1 pax à 80%; own calculation
	menu, 3 courses, vegetarian, at kitchen	СН	0	unit	2.40E+1	1	1.30	(4,1,1,1,5,BU:1.05); Annahme: 50% vegi; own calculation
	menu, 3 courses, with meat, event restaurant, at kitchen	СН	0	unit	2.40E+1	1	1.30	(4,1,1,1,1,5,BU:1.05); Annahme: 50% mit Fleisch; own calculation
Waste	disposal, municipal solid waste, 22.9% water, to municipal incineration	СН	0	kg	1.60E+1	1	1.30	(4,1,1,1,5,BU:1.05); Estimation, 5 kg per week; own assumption
Water	tap water, unspecified natural origin CH, at user	СН	0	kg	2.05E+4	1	1.21	(4,1,1,1,1,BU:1.05); company data; property management
	treatment, sewage, to wastewater treatment, class 3	СН	0	m3	2.05E+1	1	1.21	(4,1,1,1,1,BU:1.05); calculated with water balance; own assumption
Computer	desktop computer, without screen, at plant	GLO	0	unit	1.82E-1	1	1.05	(1,1,1,1,1,1,BU:1.05); 3 PC, Average life time 11 years; own assumption
	laptop computer, at plant	GLO	0	unit	7.14E-1	1	1.05	(1,1,1,1,1,BU:1.05); 5, Average life time 7 years; own assumption
	LCD flat screen, 17 inches, at plant	GLO	0	unit	4.00E-1	1	1.05	(1,1,1,1,1,1,BU:1.05); 4, Average life time 10 years; own assumption
	printer, laser jet, b/w, at plant	GLO	0	unit	1.00E-1	1	1.05	(1,1,1,1,1,1,BU:1.05); 1, Average life time 10 years; own assumption
	toner module, laser jet, b/w, at plant	GLO	0	unit	2.00E+0	1	1.05	(1,1,1,1,1,BU:1.05); units used; expense accounts
Transports	transport, average train, SBB mix	СН	0	pkm	2.03E+4	1	2.00	(1,1,1,1,1,BU:2); Commuting; expense accounts
	transport, passenger car, fleet average	СН	0	pkm	0	1	2.00	(1,1,1,1,1,BU:2); Buisness trips; expense accounts
	transport, freight, light commercial vehicle	СН	0	tkm	5.41E+0	1	2.00	(1,1,1,1,1,BU:2); Buisness trips; expense accounts
	transport, aircraft, passenger, Europe	RER	0	pkm	0	1	2.00	(1,1,1,1,1,BU:2); Business trips; expense accounts
	transport, aircraft, passenger, intercontinental	RER	0	pkm	0	1	2.00	(1,1,1,1,1,BU:2); Business trips; expense accounts
	transport, average train, SBB mix	СН	0	pkm	8.00E+1	1	2.00	(1,1,1,1,1,BU:2); Business trips by Swiss rail; expense accounts
	transport, average train	DE	0	pkm	2.00E+3	1	2.00	(1,1,1,1,1,1,BU:2); Business trips; expense accounts
	transport, average train	IT	0	pkm	0	1	2.00	(1,1,1,1,1,1,BU:2); Business trips; expense accounts
	transport, average train	BE	0	pkm	0	1	2.00	(1,1,1,1,1,BU:2); Business trips; expense accounts
	transport, average train	FR	0	pkm	8.72E+3	1	2.00	(1,1,1,1,1,1,BU:2); Business trips; expense accounts
	transport, average train	AT	§	pkm	0	1	2.00	(1,1,1,1,1,1,BU:2); Business trips; expense accounts
Hotel	quest-night, average European hotel	RER		unit	1.60E+1	1		(1,1,1,1,1,1,B0:2); Business trips; expense accounts
	breakfast, simple restaurant, at kitchen	CH	0	unit	1.60E+1	1	1.05	(1,1,1,1,1,1,BU:1.05); Business trips; expense accounts
	menu, 3 courses, vegetarian, at kitchen	СН	0	unit	1.60E+1	1	1.05	(1,1,1,1,1,1,BU:1.05); Business trips; expense accounts
	menu, 3 courses, vegetariari, at kitchen menu, 3 courses, with meat, event restaurant, at kitchen	СН	0	unit	1.60E+1	1	1.05	(1,1,1,1,1,1,BU:1.05); Business trips; expense accounts
Flancolat								(1,1,1,1,1,1,BU:1.05); Business trips, expense accounts (1,1,1,1,1,1,BU:1.05); Social insurance, share of company; Balance
Financial services	G66, insurance and pension funding	СН	0		6.89E+4	1	1.05	sheet
	G80, education	CH	0	CHF2005	5.13E+3	1	1.05	(1,1,1,1,1,BU:1.05); Training; Balance sheet
	G71u74, other business activities	CH	0	CHF2005	3.90E+3	1	1.05	(1,1,1,1,1,1,BU:1.05); Accounting; Balance sheet
	G64, post and telecommunications	CH	0	CHF2005	1.96E+3	1	1.05	(1,1,1,1,1,1,BU:1.05); Telecommunication services; Balance sheet

2.5 Life cycle impact assessment

In this chapter the environmental impacts are presented according to the different environmental indicators.

2.5.1 Category indicators according to environmental footprint method

Tab. 2.3 shows the environmental impacts of upstream and core processes according to the environmental indicators in the environmental footprint method. Results are presented for the 16 different environmental indicators according to EU-JRC recommendation (Sala et al. 2018). The share of the processes on every environmental indicator is highlighted by a coloured scale, in which the highest value is purple and the lowest is light blue.

The process social insurance has the highest share on the total impact of all indicators. It is nearly impossible to influence this amount as the payments are legally necessary and so far no information about the real emissions of distinct insurance providers are available.

Even though the total number of person kilometres travelled for commuting is higher than for business trips, the process business trips is responsible for a higher share of the total impact of the indicators. This is not only due to hotel stays and meals (which are included in business trips), but also due to the country-specific electricity mixes used for train travel abroad, which often have a higher environmental impact than the Swiss electricity mix used for commuting by train in Switzerland.

As the only upstream process, commuting contributes relatively little to the impact for all indicators. Furthermore, commuting is in the responsibility of the staff and not paid by ESU-services. With the possibility of home office, it became less relevant.

Because of a change to more home office and teleconferencing, both commuting and business trips have decreased significantly in the last few years during the corona crisis. In 2022, these two processes have increased again, however, not yet reaching the pre-pandemic levels.

Compared to previous EPDs, the current one includes the monthly team lunches, causing an increased impact originating from the infrastructure and materials category. An exceptional process contributing to this category is the moving truck transportation.

The process with the lowest contribution to the overall impact for all indicators is disposal. Since consultation is a service and uses only small quantities of material goods (compared to production), the disposal of materials is responsible for only a small share to the overall impacts.

The PEF category "Human toxicity, cancer – inorganics" had a value equal to 0, therefore it is not shown in the table.

It should be noted that environmental product declarations and reports from different programmes or initiatives cannot be compared with each other or can only be compared to a limited extent.

Tab. 2.3 Life cycle impact assessment per hour of ESU-services consulting in 2022 according to different environmental indicators

		UPSTREAM	CORE PROC	CESSES			TOTAL without			
Indicator	Unit	Commuting	Energy	Infrastruct. & Materials	Buisness trips	Social insurance	Services	Disposal	TOTAL	travel
Climate change	kg CO2 eq	2.7E-02	1.3E-01	1.9E-01	1.8E-01	8.6E-01	2.4E-01	3.0E-03	1.6E+00	1.4E+00
Share	%	2%	8%	12%	11%	53%	15%	0%	100%	89%
Ozone depletion	kg CFC11 eq	1.7E-09	5.6E-09	8.7E-09	1.1E-08	1.6E-06	3.9E-07	9.2E-11	2.0E-06	2.0E-06
Share	% I/D = 11 225 - =	0% 3.9E-02	0%	0%	1%	79%	19%	0%	100%	99%
Ionising radiation Share	kBq U-235 eq %	3.9E-02 4%	4.1E-02 5%	1.1E-01 13%	2.3E-01 26%	3.4E-01 39%	1.0E-01 12%	7.4E-04 0%	8.6E-01 100%	6.4E-01 74%
Photochemical ozone form		9.0E-05	2.1E-04	5.8E-04	6.0E-04	3.1E-03	8.5E-04	6.9E-06	5.4E-03	4.8E-03
Share	%	2%	4%	11%	11%	57%	16%	0%	100%	89%
Particulate matter	disease inc.	1.4E-09	6.5E-10	9.3E-09	8.2E-09	5.1E-08	1.5E-08	1.2E-10	8.6E-08	7.7E-08
Share	%	2%	1%	11%	10%	59%	18%	0%	100%	90%
Human toxicity, non-cance		1.2E-09	3.6E-10	8.1E-09	2.3E-09	1.8E-08	4.9E-09	2.8E-10	3.5E-08	3.3E-08
Share	%	3%	1%	23%	7%	52%	14%	1%	100%	93%
Human toxicity, cancer	CTUh	3.8E-11	1.3E-11	1.3E-10	9.1E-11	7.2E-10	1.9E-10	7.0E-12	1.2E-09	1.1E-09
Share	%	3%	1%	11%	8%	61%	16%	1%	100%	92%
Acidification Share	mol H+ eq %	9.2E-05 1%	8.9E-05 1%	1.2E-03 16%	9.9E-04 13%	4.1E-03 53%	1.2E-03 <i>1</i> 5%	1.5E-05 0%	7.7E-03 100%	6.7E-03 87%
Eutrophication, freshwater	kg P eq	1.4E-05	1.3E-05	1.8E-04	4.5E-05	4.1E-04	1.1E-04	4.0E-06	7.7E-04	7.2E-04
Share	%	2%	2%	23%	6%	53%	14%	1%	100%	94%
Eutrophication, marine	kg N eg	2.3E-05	3.1E-05	3.2E-04	2.6E-04	8.5E-04	2.5E-04	7.5E-05	1.8E-03	1.5E-03
Share	%	1%	2%	18%	14%	47%	14%	4%	100%	86%
Eutrophication, terrestrial	mol N eq	2.4E-04	3.1E-04	3.5E-03	3.3E-03	9.0E-03	2.7E-03	4.4E-05	1.9E-02	1.6E-02
Share	%	1%	2%	18%	17%	47%	14%	0%	100%	83%
Ecotoxicity, freshwater	CTUe	4.8E-01	5.5E-01	5.5E+00	3.6E+00	1.4E+01	3.9E+00	1.1E+00	2.9E+01	2.6E+01
Share	%	2%	2%	19%	12%	48%	13%	4%	100%	88%
Land use	Pt	1.1E+00	2.8E-01	3.0E+00	2.4E+00	1.2E+01	3.0E+00	8.9E-03	2.2E+01	1.9E+01
Share	%	5%	1% 1 4F-02	14%	11%	55%	14%	0% 1 4F-03	100%	89% 1.3E+00
Water use Share	m3 depriv. %	2.7E-02 2%	1.4E-02 1%	1.1E-01 8%	1.5E-01 10%	9.0E-01 61%	2.8E-01 19%	1.4E-03 0%	1.5E+00 100%	1.3E+00 90%
Resource use, fossils	M.J	6 3F-01	2 2F+00	3 0F+00	4 2F+00	1 7F+01	4 6F+00	1 8F-02	3.1E+01	2.7E+01
Share	%	2%	7%	10%	13%	53%	15%	0%	100%	87%
Resource use, minerals an		1.4E-07	6.6E-08	1.5E-05	3.5E-07	7.4E-05	1.7E-05	5.5E-09	1.1E-04	1.1E-04
Share	%	0%	0%	14%	0%	69%	16%	0%	100%	100%
Climate change - Fossil	kg CO2 eq	2.7E-02	1.3E-01	1.8E-01	1.8E-01	8.5E-01	2.4E-01	2.9E-03	1.6E+00	1.4E+00
Share	%	2%	8%	11%	11%	53%	15%	0%	100%	89%
Climate change - Biogenic		1.7E-04	7.9E-05	8.6E-03	6.4E-03	6.3E-03	3.1E-03	7.1E-05	2.5E-02	1.8E-02
Share	<u>%</u>	1%	0%	35%	26%	25%	13%	0%	100%	74%
Climate change - Land use Share		3.0E-04 6%	3.6E-05 1%	1.7E-03 37%	1.4E-03 31%	7.8E-04 17%	3.9E-04 8%	9.6E-07 0%	4.7E-03 100%	3.2E-03 69%
Human toxicity, non-cance	r CTUb	2.8E-11	3.0E-11	3.4E-09	3.1E-10	6.6E-10	0% 1.8E-10	8.0E-13	4.6E-09	4.3E-09
Share	%	1%	1%	74%	7%	14%	4%	0%	100%	93%
Human toxicity, non-cance		1.6E-10	5.9E-11	9.1E-10	3.9E-10	3.5E-09	1.0E-09	1.4E-11	6.0E-09	5.7E-09
Share	%	3%	1%	15%	6%	58%	17%	0%	100%	94%
Human toxicity, non-cance	r - CTUh	9.9E-10	2.9E-10	3.8E-09	1.6E-09	1.4E-08	3.7E-09	2.6E-10	2.5E-08	2.3E-08
Share	%	4%	1%	15%	7%	57%	15%	1%	100%	93%
Human toxicity, cancer - or		3.3E-12	5.2E-12	2.5E-11	3.5E-11	1.4E-10	3.8E-11	1.2E-13	2.4E-10	2.1E-10
Share	%	1%	2%	10%	14%	56%	16%	0%	100%	86%
Human toxicity, cancer - m		3.5E-11	8.1E-12	1.0E-10	5.5E-11	5.8E-10	1.5E-10	6.9E-12	9.4E-10	8.8E-10
Share	% CTU-	4%	1%	11%	6%	62%	16%	1%	100%	94%
Ecotoxicity, freshwater - or	gaCTUe	2.9E-03 0%	1.8E-03 0%	4.7E-01 28%	3.1E-01 19%	6.6E-01 40%	2.1E-01 13%	8.0E-05 0%	1.7E+00 100%	1.4E+00 81%
Share Ecotoxicity, freshwater - inc	or CTHe	2.1E-02	5.5E-02	5.4E-01	3.4E-01	40% 2.0E+00	5.5E-01	0% 1.5E-01	3.6E+00	3.3E+00
Share	or(CTOe	2.1E-02 1%	5.5E-02 2%	5.4E-01 15%	3.4E-01 9%	2.0E+00 54%	5.5E-01 15%	1.5E-01 4%	100%	3.3E+00 91%
Ecotoxicity, freshwater - m		4.6E-01	4.9E-01	4.5E+00	3.0E+00	1.2E+01	3.1E+00	9.1E-01	2.4E+01	2.1E+01
Share	%	2%	2%	19%	12%	48%	13%	4%	100%	88%

2.5.2 Carbon footprint

An analysis for the global warming potential can be found in Fig. 2.1. The services purchased which include accounting services, training, and telecommunication, are the major impact in the core balance. If considering social insurances as well these are most relevant for the carbon footprint caused by ESU-services, but social insurances are normally not accounted for in an LCA of products and services.

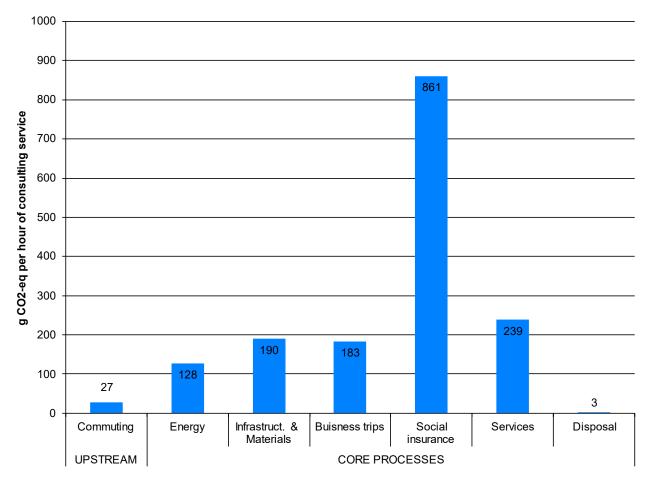


Fig. 2.1 Carbon footprint in kg CO₂-equivalents per hour of consulting service in 2022

2.5.3 Total environmental impacts according to ecological scarcity method

For our Swiss customers, information on the environmental impact points (UBP) calculated according to the ecological scarcity method 2021 (BAFU 2021) might also be of interest. These impacts are shown in Tab. 2.4 and Fig. 2.2.

The ecological scarcity method considers several types of environmental impact and resource use, which are weighted differently according to the objectives of Swiss environmental policy. The single score result reflects the results of most indicators assessed in the PEF method. Once again, the highest share is caused by the process social insurance, followed by services purchased. As already seen in chapter 2.4, commuting contributes less than business trips according to this method, due to the aforementioned reasons. Again, disposal contributes the smallest share of the overall impact.

Tab. 2.4 LCIA with the ecological scarcity method 2021. Eco-points per hour of consulting (BAFU 2021) in 2022

	UPSTREAM	CORE PROC	ORE PROCESSES						TOTAL without
Unit	Commuting	Energy	Infrastruct. & Materials	Buisness trips	Social insurance	Services	Disposal	TOTAL	travel
Ecological scarcity 2021 UBP	1.2E+02	1.7E+02	4.8E+02	4.9E+02	2.2E+03	6.1E+02	1.2E+01	4092	3604
Shares	3%	4%	12%	12%	54%	15%	0%	100%	88%

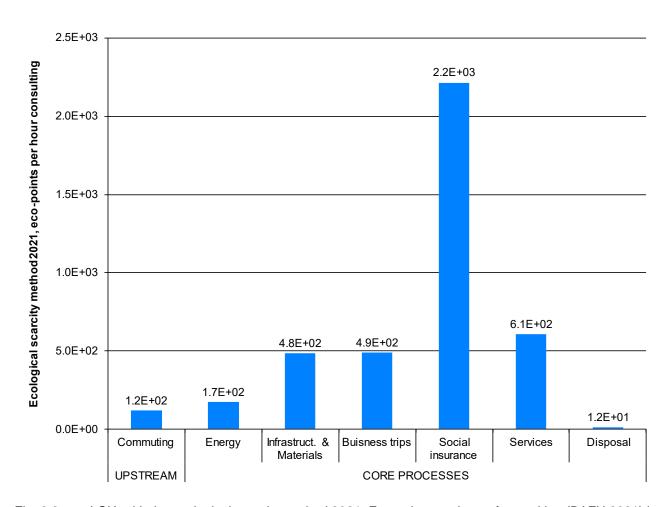


Fig. 2.2 LCIA with the ecological scarcity method 2021. Eco-points per hour of consulting (BAFU 2021) in 2022

2.5.4 Indicator results for use of resources and waste

If waste treatment is not included within the system boundaries, the EPD PCR require listing indicators for the use of resources and waste directly taken from the life cycle inventory. As this LCA includes the whole life cycle of all required products and services, it is not necessary to carry out this step.⁴ All the related impacts are assessed.

2.6 Discussion of results

According to the product category rules (PCR 2012) for this type of service, it is possible to neglect materials in the balance sheet if they contribute less than 1% to the total environmental impacts.

Environmental report and product declaration 2022-13 -

⁴ Updated clarification regarding indicators for use of resources and waste: https://www.envi-rondec.com/News-archive/#15922, online 27.07.2020

Practically, it seems almost impossible to determine. Our balance sheet neglects certain material inputs such as ballpoint pens. It was not possible to quantify the consumption of materials purchased only in insignificant quantities. In some cases, there is also an overlap in terms of which contributions can be better recorded through monetary annual accounts and which materials can be recorded directly.

In the product category rules (PCR 2012), social security and external services such as accounting are not explicitly mentioned. Our balance shows that they account for a quite relevant share of the environmental impacts caused. Therefore, it is recommended to include them in the EPD of consulting services.

3 Our commitment to sustainability

The environmental reports published for the consulting services of ESU-services Ltd. show that the environmental impacts caused per consulting hour can be highly influenced by the number of business trips involving air travel. Air travel depends on the projects carried out and on visits to international congresses. In 2022, we were able to make all trips by train.

The number of business trips and commuting was still smaller in 2022 compared to years before the corona crisis.

For travel by car, the company has a subscription with the car-sharing provider Mobility, which, however, hardly had to be used. The possibility of online telephone conferences has been intensively used to avoid travelling abroad.

Our suppliers are also chosen based on their sustainable performance. For example, we use recycled or FSC-certified paper. We use the naturemade star certified electricity "CleanSolution StarFlex" provided for this region by SH power. The electricity mix consists of 97.5 % hydropower and 2.5 % new renewable energies.

Other factors, such as energy and water consumption and infrastructure, can only be influenced to a limited extent.

For staff pensions, ESU-services is a member of the "Abendrot" insurance company, which pursues a sustainable investment policy. Other insurance used by the company, such as AHV, are required by law and therefore cannot be influenced. So far it is not possible for us to assess and compare the environmental impact of obligatory accident insurance.

Commuting depends on where employees live and is therefore an individual decision. Since the beginning of the corona crisis, we work at home for a considerable share of working time and therefore avoid commuting.

We offer all staff members the opportunity to work parttime and in home office to support families and work-life balance. Salaries are based on performance and not influenced by age or gender. Additionally, we actively discourage structural overtime.

We actively support our customers in developing sustainable business practices. There are special consultancy rates for NGOs.

ESU-services cooperates closely with the <u>global SimaPro network</u>. With a wide range of expertise available, we can offer unparalleled services and facilitate large international or multi-client projects. Within the partner network, we have <u>developed and expressed our ethical core values</u>. Collaborating with partners all over the world is crucial for ESU-services as we work to meet the precise needs of our customers.

We strengthen our commitment to provide all types of media with reliable and transparent information about environmental aspects. The main topics presented were requests concerning sustainable food consumption. For this we elaborated an extensive report on recommendations for nutritional guidelines (Jungbluth et al. 2022). Many media outlets took advantage of our services and based their articles partly on contributions by ESU-services as shown in Tab. 3.1. A full list of articles can be found here: https://esu-services.ch/de/publications/media/.

Tab. 3.1 Media publications citing the works of ESU-services in 2022

			-
Titel und Link Ökobilanz der Weihnachtsbäume - Oh Tannenbaum: Wie grün	Quelle	Datum	Thema
sind deine Blätter?	SRF Tagesschau	18.12.2022	
Wie umweltfreundlich ist die Tanne? Was beim Kauf des	Mannheimer Morgen	17.12.2022	Der Schweizer Dienstleister ESU-services bietet zur Ökobilanz der Tannen einen
Weihnachtsbaumes beachtet werden sollte			Rechner an.
Künstliche Weihnachtsbäume oder echte Tannen Weihnachtsbaum kaufen: Worauf beim Einkauf geachtet werden	SRF Tagesschau	14.12.2022	
sollte	Hamburger Abendblatt	09.12.2022	
Wann macht Plastik Sinn?	Migros Magazin	07.12.2022	
Natur geht vor Kauft euren Weihnachtsbaum doch lieber im Topf oder aus Plastik!	Halterner Zeitung	06.12.2022	
Neue Studie: Fleischesser kosten die Allgemeinheit mehr als	Nachhaltig Leben	06.12.2022	Die Ökobilanzzahlen für Nahrungsmittel und Ernährungsstile der Firma ESU-services
Veggis			dienten als Datengrundlage.
Wie die Politik Ernährungsstile unterschiedlich fördert	Vision Landwirtschaft	23.11.2022	Fleischesser kosten die Allgemeinheit mehr als Vegetarier Das Jungunternehmen Kooky will den gebrauch von Mehrwegbechern fördern. Die
Mehrwegbecher mit fraglichem Umweltnutzen	saldo	25.10.2022	Ökobilanz ist umstritten
Moment mal! Klimaschäden durch vierbeinige Jet-Setter?	St. Georg	11.10.2022	
Energie sparen mit neuen Geräten: Wann ist es sinnvoll, Handy, Waschmaschine oder Auto zu ersetzen?	Tagesanzeiger	11.10.2022	
Meet the SimaPro Partner Network	You Tube	27.09.2022	
Getränke in der Ökobilanz: So schneidet Kaffee im Vergleich mit Wein, Bier und Wasser ab	Sonntagszeitung	11.09.2022	
			Kaffeesysteme mit und ohne Kapsel – Der Inhalt, Energiebedarf und Maschine sind
Ist Kaffee ohne Kapselhülle wirklich ökologischer?	Tagesanzeiger	06.09.2022	relevant für die #Ökobilanz, und nicht nur die Kapsel
Wüste Zeiten: Der Klimawandel bringt Pferdebesitzern Probleme. Doch es gibt Lösungen	Cavallo	01.09.2022	CO ₂ -Abdruck: Rund 3,1 Tonnen CO ₂ -Äquivalenteentstehen jährlich pro Pferd – das ergab 2019 eine Berechnung von ESU-services
Wegwerfbecher sollen bei Festen tabu werden	Südostschweiz	19.08.2022	2010 Sillo Dellocimany von 200 Services
Vegetarisch essen, aber Flug in die Ferien – schon ist der	Tagesanzeiger	14.07.2022	ESU-services berechnet welcher persönliche Beitrag zum Klimaschutz (ÖV, Ökostrom
Klimabeitrag weg			oder E-Auto) mit welchem Flug wieder «neutralisiert» wird
Herr Jungbluth, warum ist unsere Lebensmittelpyramide veraltet?	Nachhaltig Leben	06.07.2022	Gesunde Ernährung ist nicht automatisch nachhaltig. Eine neue Studie zur Schweizer Lebensmittelpyramide zeigt auf, dass eine Überarbeitung in Hinblick auf die Umwellverfräglichkeit unseres Essverhaltens notwendig wäre.
Il n'y a pas de bonnes raisons d'acheter votre eau en bouteille	Huffpost	06.07.2022	
Streit um die richtige Ernährung: Muss die Schweizer Lebensmittelpyramide angepasst werden?	Tagesanzeiger	30.06.2022	ESU-services zeigt auf, dass es zu Umweltbelastungen führt wenn Ernährung einseitig aus Sicht der Gesundheit optimiert wird.
Fleisch und Fleischersatzprodukte	SRF Club	14.06.2022	25 South and Open and the second seco
Reisen in Krisenzeiten – Was wird nun anders?	SWR betrifft	01.06.2022	
So mindern Sie den CO2-Fussabdruck	Tagesanzeiger	28.05.2022	Ökobilanz: Reisen, Heizen und Ernährung: Soll die Klimaerhitzung gebremst werden, ist eine grundlegende Anpassung des eigenen Lebensstils nötig.
Green Horse – nachhaltig und fair im Reitsport	Cavallo	17.05.2022	enie grundlegende Arpassung des eigenen Lebenssus noug.
Soja, Tofu & Co So klimafreundlich sind Fleischersatzprodukte	SRF	31.03.2022	
wirklich	WDR-Format "Die mit den	000.2022	
Nachhaltigkeit im Reitsport	Pferden"	08.03.2022	
Öl- und Gasheizungen geht es an den Kragen	Schaffhauser Nachrichten	31.01.2022	ESU Studie zeigt: Ersetzen lohnt sich
Hunde und Katzen: Die bedenkliche Klimabilanz von Haustieren Büsi, Bello und Co. schaden der Umwelt	Stader Tageblatt Telebasel	30.01.2022 26.01.2022	
Hund, Katze und das Klima: Die bedenkliche Ökobilanz von	Ökotest	26.01.2022	
Haustieren			
Die bedenkliche Ökobilanz von Haustieren Klimabilanz von Haustieren: Eine Tonne CO2 pro Jahr und Hund	Schweizer Bauer GEO magazin	25.01.2022 25.01.2022	
Dogge, Mieze und das Klima: Die bedenkliche Ökobilanz von	greenpeace magazin	25.01.2022	
Haustieren			
Die bedenkliche Ökobilanz von Haustieren Die bedenkliche Ökobilanz von Haustieren	Mindener Tageblatt Süddeutsche Zeitung	25.01.2022 25.01.2022	
Hund, Katze, Klima: Wie viel CO2 verursacht mein Haustier?	RND - Redaktionsnetzwerk	25.01.2022	
	Deutschland		
Die bedenkliche Ökobilanz von Haustieren Wie steht es eigentlich um die Ökobilanz von Haustieren?	Die Rheinpfalz Badische Zeitung	25.01.2022 25.01.2022	Dogge, Mieze und das Klima: Köter, Katze und das Klima
Mieze und das Klima So bedenklich ist die Ökobilanz unserer	_		Noter, Natze und das Milita
Haustiere	Kölnische Rundschau	25.01.2022	
Hund, Katze, Klimawandel: So schlecht sind Haustiere fürs Klima	GMX	25.01.2022	Wer den Klimawandel stoppen möchte, sollte nicht nur weniger fliegen und Auto fahren, sondern auch überlegen, auf sein Haustier zu verzichten
Ökobilanz von Hunden und Katzen: Sind Haustiere unterschätzte Klimakiller?	Der Tagesspiegel	25.01.2022	Auch Hunde und Katzen haben eine CO2-Bilanz. Doch wie schneiden unsere Haustiere konkret ab? Und wie kann man als Tierhalter die Ökobilanz verbessern?
Pfotenabdruck fürs Klima	Berchtesgadener Anzeiger	25.01.2022	Wer eine Katze hat, sollte zum Beispiel biologisch abbaubares Katzenstreu benutzen. ESU-services-Studie (2019).
Umwelt: Wenn Hund und Katze das Klima stören	Baublatt	25.01.2022	
Steinige Wege - Lohnende Ziele	Schaffhauser Nachrichten	25.01.2022	Die Ökobilanz zeigt, dass es sinnvoll ist Heizungen vorzeitig zu erneueren.
Nachhaltigkeit: Ist Skifahren eine Umweltsünde? Il faut remplacer au plus vite les chauffages à énergies fossiles,	annabelle Le Temps	24.01.2022 17.01.2022	Ratgeber zum Thema ökologischer Konsum Les propriétaires ne doivent plus attendre la fin de vie d'un chauffage à gaz ou au mazout pour le changer, montre une nouvelle étude réalisée par un cabinet d'experts, alors que
öl- und Gasheizungen sollten sofort ersetzt werden	Freiburger Nachrichten	17.01.2022	la Suisse reste championne des énergies fossiles Aus Umweltsicht müssten Hausbesitzerinnen und Hausbesitzer ihre fossilen Heizungen
WWF-Studie: Heizungsersatz vorantreiben	Teletext / SWISS TXT SRF 1&2	17.01.2022	möglichst rasch austauschen. Hauseigentümerinnen und -eigentümer sollen ihre fossilen Öl- und Gasheizungen so
WWW Studie. Helzungselsatz Wiantielbeff	TOTOLOGICAL / GYVIOG TAT SKF T&Z	17.01.2022	rasch wie möglich austauschen, auch wenn sie noch einwandfrei laufen.
Wer Klimaschutz will, muss fossile Heizungen abstellen	Zürcher Oberländer, Zürcher Unterländer, Neues Bülacher Tagblatt, Zürichsee-Zeitung	17.01.2022	Öl- und Gasheizungen sollten aus Umweltsicht nicht bis zum technischen Lebensende in Betrieb gehalten werden, sondern möglichst rasch ersetzt werden. Das ist das Resultat einer neuen Ökobilanz-Studie, die der WWF in Auftrag gegeben hat.
Fossiles Heizen verträgt sich nicht mit Klimaschutz	Freiburger Nachrichten	17.01.2022	BERN: Öl- und Gasheizungen sollten aus Umweltsicht nicht bis zum technischen Lebensende in Betrieb gehalten werden, sondern möglichst rasch ersetzt werden. Das ist das Resultat einer neuen Ökobilanz-Studie, die der WWF in Auftrag gegeben hat.
Hauseigentümer sollten fossile Heizungen sofort ersetzen	Radio SRF 1 & 4, HeuteMorgen	17.01.2022	Zu diesem Schluss kommt eine neue Ökobilanzstudie.
Hauseigentümer sollten fossile Heizungen sofort ersetzen	& News Radio Top	17.01.2022	Zu diesem Schluss kommt eine neue Ökobilanzstudie.
Neue Ökobilanzstudie: Hausbesitzer sollen Öl- und	Tagesanzeiger, Berner	16.01.2022	Aus Umweltsicht müssten fossile Heizungen jetzt ausgetauscht werden – nicht erst an
Gasheizungen sofort ersetzen	Oberländer		deren Lebensende.
Genuss auf Kosten des Klimas: Alkohol, Kaffee und Zucker	SRF	06.01.2022	

4 Your partner **ESU-services Ltd.**

On the following pages we present us as your project partner for projects in the field of life cycle assessment.

4.1 Experienced project team

Different experts who are all experienced in the field of ecological assessment of life cycles and profit from a network of renown experts in the fields work for ESU-services.

4.1.1 Dr. Niels Jungbluth, chief executive officer (CEO)

Dr. Niels Jungbluth studied environmental engineering at the Technical University of Berlin. He started working with LCA in 1994 and prepared his diploma thesis during a six month stay at the TATA Energy Research Institute in New Delhi, where he elaborated a life cycle assessment for cooking fuels in India. Between 1996 and 2000 he worked on a Ph.D. Project at the Swiss Federal Institute of Technology (ETH) in Zurich at the chair of Natural and Social Science Interface.



His Ph.D. thesis on the environmental consequences of food consumption has been awarded with the Greenhirn Prize 2000 by the German Öko-Institut. In this thesis, he investigated food consumption patterns by means of life cycle assessment.

He started working with ESU-services in 2000. Since 2006 he has been the owner and managing director. Since 2000 he has worked on more than 250 consultancy projects in the areas food, biomass, energy systems, input-output-analysis, sustainable consumption, as well as several other topics. He is responsible for the SimaPro centre and the data-on-demand service of ESU. Besides the work on LCA case studies he also conducts critical reviews, verification, and validation according to different standards.

Dr. Niels Jungbluth is in the editorial board of the "Int. Journal of LCA" and works as reviewer for several other scientific journals. He worked as a special expert for several organizations as e.g. Deutsche Bundesstiftung Umwelt, CEN TC 383 standard (GHG accounting of biofuels), UNEP-SETAC life cycle initiative, Swiss law on tax exemption for biofuels.

4.1.2 Maresa Bussa, project manager

M.Sc. in Energy and Environmental Engineering

<u>Maresa Bussa</u> studied energy and environmental engineering at École des Mines de Nantes and the Technical University of Madrid. In her master thesis, she analysed options to adapt to climate change on the Koh Rong Archipelago in Cambodia.

Between 2017 and 2020 she worked for the Weihenstephan-Triesdorf University of Applied Sciences as a research associate in an EU project on the utilisation of cyanobacteria. She was responsible for the environmental and economic



assessment of the developed product system. Since 2018, she is a doctoral candidate at the Technical University of Munich. As part of her doctorate, she conducted life cycle assessments on different microalgae cultivation systems and extraction methods. Maresa Bussa started working for ESU-services in 2020. In her first projects she is investigating alternatives to cow's milk as a drink and is leading the life cycle assessment work in the European PROFUTURE project on algae.

4.1.3 Christoph Meili, project manager

M.Sc. ETH in Environmental Engineering

<u>Christoph Meili</u> studied environmental engineering at ETH Zurich with major in ecological system design, air quality control and waste management, and in soil protection. In his master thesis he did a material flow analysis and LCA for hydrothermal gasification of biomass.

Christoph Meili works as project manager for ESU-services since 2016. Here he is responsible for software sales and support in the Regional SimaPro Centre for

Switzerland, Germany, Austria, and Liechtenstein. Since starting at ESU he conducted several LCA projects on extraction of energy carriers, local energy systems, several different electronic devices, packaging materials and food recipes. Furthermore, he evaluated the quality of cotton labels and developed characteristic value models for run-of-river power plants, lifestyle analyses, transport routes and raw material extraction. He leads software training courses as well as introductory courses and lectures on various life cycle assessment topics.

Since 2012 he has also been working part-time for WWF Switzerland. In the Markets department, he is responsible for the Footprint Calculator, environmental tips for everyday life, as well as scientific work and external enquiries on consumer issues.

4.1.4 Martin Ulrich, project manager

M.Sc. ETH in Environmental Engineering

Martin Ulrich studied environmental engineering at ETH Zurich with major in ecological system design about resources management. In his master thesis he evaluated the relation between cost and environmental impact of products and services throughout the broad spectrum of consumption in Switzerland.

In 2020 Martin had his first experiences with ESU-services during a 6-month internship and returned to the company in 2021. Martin also worked as the team

leader of a bicycle courier team of the Familie Wiesner Gastronomie AG. There he remains a bicycle courier which he sees as a good sporting balance.



B.Sc. ZFH in environmental engineering

Samuel Solin did an apprenticeship as a chemical laboratory assistant at Dottikon ES and worked there in the wastewater laboratory. He then studied environmental engineering at the ZHAW Wädenswil, specializing in natural resources and renewable energies. In his bachelor thesis, he conducted a feasibility study on a possible power-to-gas plant at a sewage treatment plant in the canton of Zurich.



From 2017 to 2022 he worked as a research assistant at the University of Applied Sciences Northwestern Switzerland. As part of this activity, he carried out life cycle assessments for various products, services, and companies, such as edible insects, Swiss shrimp, and all locations of the University of Applied Sciences Northwestern Switzerland. Samuel Solin has been working for ESU-services since 2022.



4.2 Global Partner Network

ESU-services cooperates closely with partners in the global SimaPro network.⁵ With a wide range of expertise available, we can offer you unparalleled services and facilitate large international or multi-client projects. We can easily contact these partners to get access to data or information in all regions of the world. Collaborating with partners all



over the world is crucial for ESU-services as we work to meet your precise needs. Furthermore, we share the following ethical values and commitments⁶ with this network.

Science-based sustainable solutions are for everybody:

- We love our planet, it's our home.
- We work to restore its resilience through sustainable practices and metrics.
- LCA is at the heart of sustainability metrics and must be accessible for everybody.
- SimaPro and LCA-based practices will be pivotal in a vibrant ecosystem that connects a diversity of worlds, systems, people.
- Within that ecosystem we will co-create solutions together with clients, partners, fellow companies, and each other.

Our commitments:

- We commit to quality, accuracy, and transparency.
- We commit to the fact-based results. We won't engage in facts-distortion.
- We use our experience and knowledge to inform our customers and to facilitate sustainable development and practices (co-create better solutions).
- We take every opportunity to maximise our positive impact.
- We welcome everybody to embrace a sustainable transition and see them as a collaborator.

https://esu-services.ch/network-customers/partner/

⁶ Download on https://esu-services.ch/address/tender/

5 Bibliography

- BAFU 2021 BAFU (2021) Ökofaktoren Schweiz 2021 gemäss der Methode der ökologischen Knappheit: Methodische Grundlagen und Anwendung auf die Schweiz. Bundesamt für Umwelt, Bern, retrieved from: https://www.bafu.admin.ch/uw-2121-d.
- EPD 2021 EPD (2021) General Programme Instructions for the International EPD®System. Version 4.0, dated 2021-03-29. EPD International, retrieved from: https://environdec.com/about-us/the-international-epd-system-about-the-system.
- ESU-services 2024a ESU-services (2024a) The ESU background database based on UVEK-LCI DQRv2:2018. ESU-services Ltd., Schaffhausen, retrieved from: https://www.esu-services.ch/data/database/.
- ESU-services 2024b ESU-services (2024b) ESU World Food LCA Database LCI for food production and consumption (ed. Jungbluth N., Meili C., Bussa M., Ulrich M., Solin S., Muir K., Malinverno N., Eberhart M., Annaheim J., Keller R., Eggenberger S., König A., Doublet G., Flury K., Büsser S., Stucki M., Schori S., Itten R., Leuenberger M. and Steiner R.). ESU-services Ltd., Schaffhausen, CH, retrieved from: https://www.esu-services.ch/data/fooddata/.
- International Organization for Standardization (ISO) 2006a International Organization for Standardization (ISO) (2006a) Environmental Labels and Declarations Type III environmental declarations Principles and procedures. ISO 14025.
- International Organization for Standardization (ISO) 2006b International Organization for Standardization (ISO) (2006b) Environmental management Life cycle assessment Principles and framework. ISO 14040:2006; Amd 1: 2020, Geneva.
- International Organization for Standardization (ISO) 2014 International Organization for Standardization (ISO) (2014) Environmental management -- Life cycle assessment -- Requirements and guidelines for organizational life cycle assessment. ISO14072:2014, TS, Geneva, retrieved from: https://www.iso.org/iso/home/store/catalogue_tc/catalogue_detail.htm?csnumber=61104.
- International Organization for Standardization (ISO) 2016 International Organization for Standardization (ISO) (2016) Environmental labels and declarations -- Self-declared environmental claims (Type II environmental labelling). ISO 14021:1999(E).
- Jungbluth et al. 2011 Jungbluth N., Nathani C., Stucki M. and Leuenberger M. (2011) Environmental impacts of Swiss consumption and production: a combination of input-output analysis with life cycle assessment. Environmental studies no. 1111. ESU-services Ltd. & Rütter+Partner, commissioned by the Swiss Federal Office for the Environment (FOEN), Bern, CH, retrieved from: https://www.esu-services.ch/projects/ioa/ or https://www.umwelt-schweiz.ch.
- Jungbluth et al. 2022 Jungbluth N., Ulrich M., Muir K., Meili C., Bussa M. and Solin S. (2022) Analysis of food and environmental impacts as a scientific basis for Swiss dietary recommendations. ESU-services GmbH, Schaffhausen, Switzerland, retrieved from: https://esu-services.ch/publications/foodcase/.
- PCR 2012 PCR (2012) Product Category Rules (PCR) for Research and Experimental Development Services in Natural Sciences and Engineering (UN CPC 811). The International EPD System.
- Sala et al. 2018 Sala S., Cerutti A. K. and Pant R. (2018) Development of a weighting approach for the Environmental Footprint. (ed. JRC). Publications Office of the European Union,, ISBN ISBN 978-92-79-68042-7, EUR 28562, doi:10.2760/945290, Luxembourg, retrieved from: https://ec.europa.eu/jrc/en/publication/development-weighting-approach-environmental-footprint.

SimaPro 2024 SimaPro (2024) SimaPro 9.6 LCA software package. PRé Sustainability, Amersfoort, NL, retrieved from: https://esu-services.ch/de/simapro/.