Life cycle assessment and sustainability aspects of biodiesel

Niels Jungbluth ESU-services Ltd., Uster, Switzerland



2nd International Congress on Biodiesel AOCS, Munich, 17.11.2009

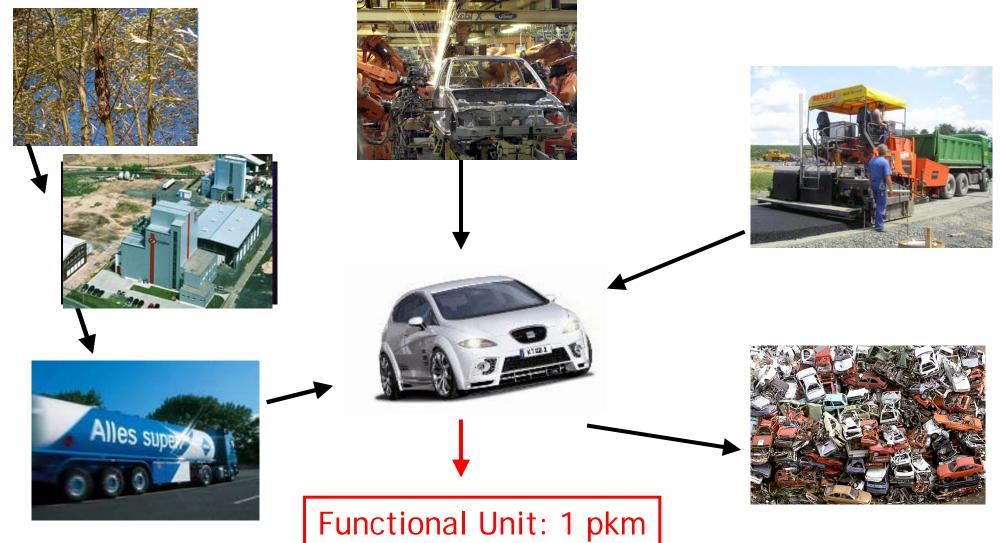


Overview

- General introduction to Life-Cycle Assessment methodology (LCA)
- Swiss LCA results on biodiesel
- Legislation on biofuels in Switzerland
- Recommendations



Life cycle assessment = from cradle to grave



www.esu-services.ch



Classification of fuels: Marketing and brand names

- Sunfuel, Sundiesel: synthetic fuels from Choren process
- Ökodiesel, Biodiesel: mainly used for XME with biomass from different origin
- Naturgas: natural gas mixed with >10% biogas
- Kompogas: brand name of biogas plants
- 1st, 2nd, 3rd generation: unclear definition e.g. based on today market share, resource types or edibility or conversion processes

> Marketing and brand names do not help for a discussion on renewable fuels

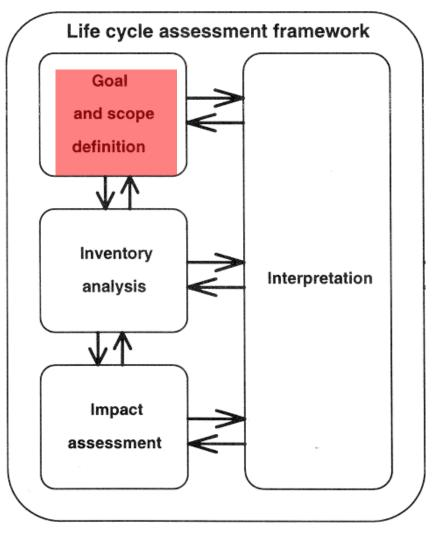


Necessary classifications of fuels

- **Resources** used and how they have been produced
 - Non-renewable: crude oil, natural gas, coal, nuclear
 - Renewable: energy crops (edible, non-edible), algae, forest wood, biomass residues (e.g. straw), industrial residues (e.g. Black Liquor), sun, wind
- Conversion process technologies
 - mechanical, chemical reaction, thermal treatment, fermentation, anaerobic digestion, pyrolysis, gasification, Fischer-Tropsch synthesis, biotechnical
- Chemical classification of the product
 - methane, ethanol, methanol, dimethylether (DME), hydrogen, oils, methyl ester, liquids (petrol, diesel, BtL, GtL), ETBE, MTBE

> Fuels can only be classified by a combination of resource, process and product





-services

consulting in sustainability

- What are the environmental impacts of using renewable fuels compared to fossil diesel?
- Which type of fuel has the best environmental performance?
- → Per kilometre driven in Switzerland

Page 6

www.esu-services.ch



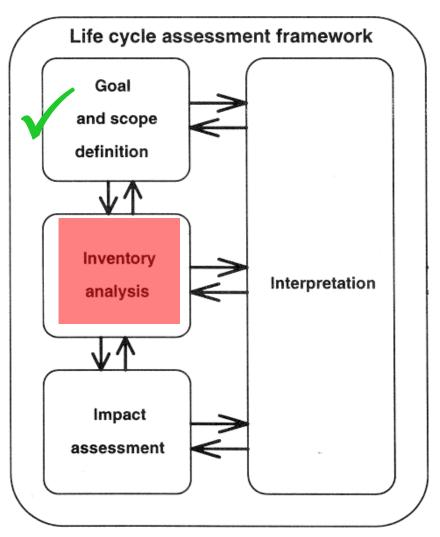
Overview of investigated renewable fuels

BiodieselMethanolEthanolWaste cooking oilwaste woodwoodRape seed CH/RERindustrial woodgrasssoya oil US / BRpotatoespalm oil MYsugar bewheysugar cal

Ethanol 99.7% potatoes sugar beets sugar cane BR maize rye DE / RER sweet sorghum Methane 96% biowaste sludge grass manure wood



Life Cycle Inventory Analysis



- Flow chart with short technical description
- Balance of material and energy flows:
 - Inputs and Outputs (e.g. biomass, chemicals, catalysts, products)
 - Emissions to air, water and soil
 - Resource uses (energy, water, land)
 - Wastes
- All data published on

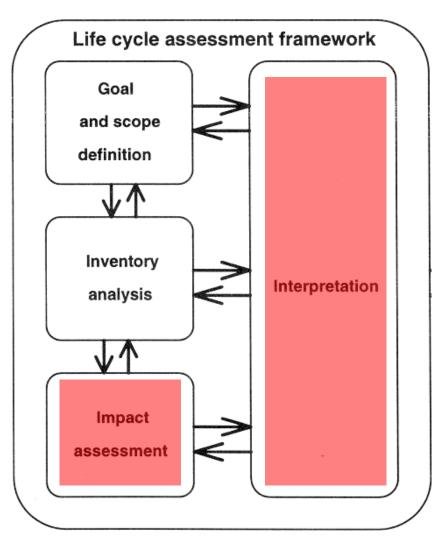
www.ecoinvent.org

www.esu-services.ch

Page 8



ISO standard 14040: Interpretation

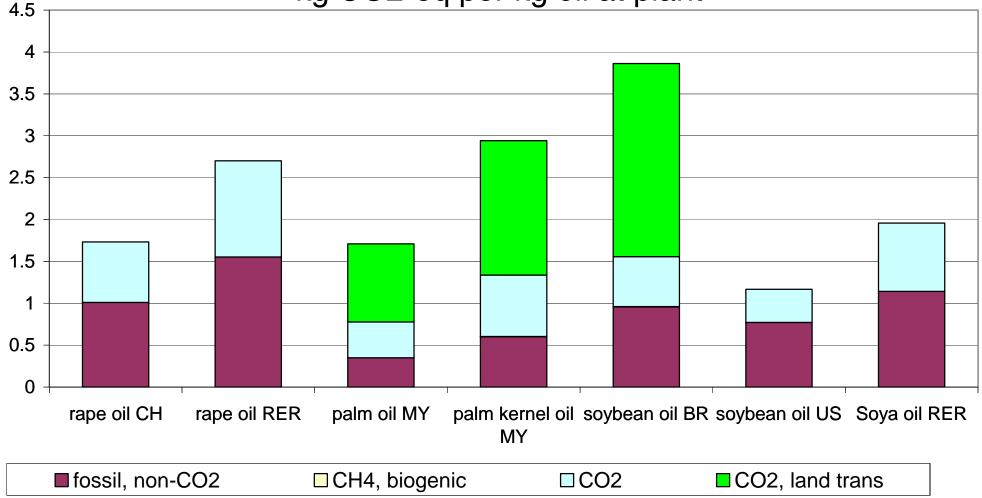


- Assessment of different types of environmental impacts
- Analysis of important factors
- Interpretation of results



Plant oil production: Carbon Footprint

kg CO2-eq per kg oil at plant



www.esu-services.ch

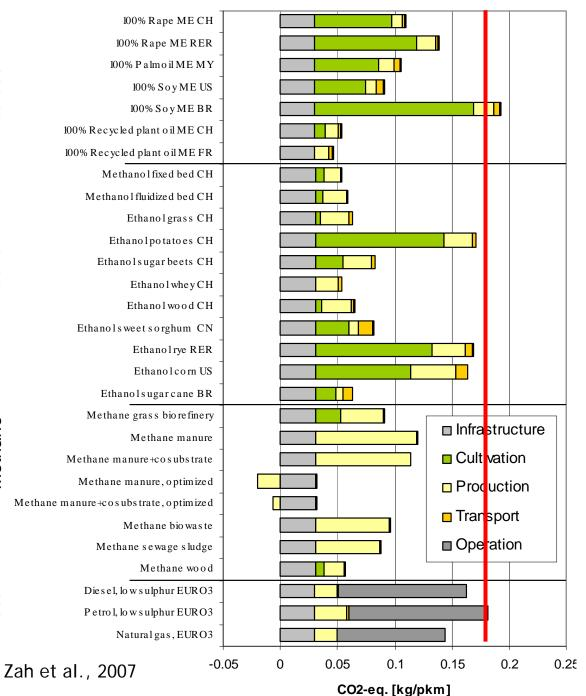


Conclusions biomass production

- Regional differences for one crop need to be considered
 - Climate (water, sun, etc.)
 - Productivity (intensive vs. extensive)
 - Production standards (pesticides, fertilizer)
 - Specific issues (e.g. land use changes)
- Further differences depending on type of crop

Alcohol

Fossil



GWP-Reduction of renewable fuels

Conclusions:

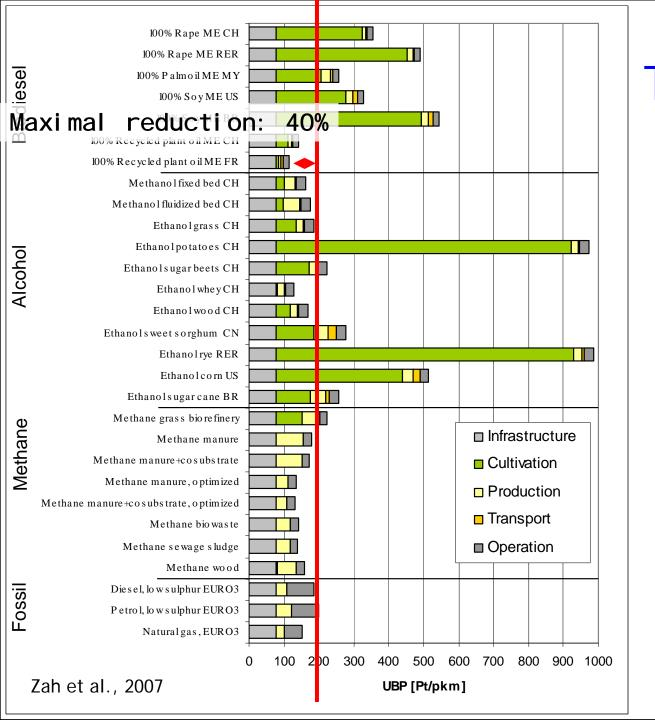
- 13 of 26 investigated fuels reduce the GWP significant (>50%)
- 5 of them are from waste
- Transportation and conversion not so relevant
- Worst fuel: Brazilian soya oil with more GWP than fossil reference (transformation of rainforest into agriculture)

GWP is one environmental effect...

	environmental impacts	carbon footprint (kg CO2-eq)	ecological footprint (m2a)	ecological scarcity 2006 (UBP)	ReCiPe (points)
resources	abiotic resources, incl. water	Ø	Ø		
	nuclear energy	Ø			
	fossil energy	Ø	Ø		\checkmark
	land occupation	Ø			\checkmark
-	land transformation	Ø	Ø	Ø	\checkmark
emissions	climate change	\checkmark			\checkmark
	ozone depletion	Ø	Ø		\checkmark
	toxicity	Ø	Ø		\checkmark
	summer smog	Ø	Ø		\checkmark
	acidification	Ø	Ø		
	nutrification	Ø	Ø		
	endocrine disruptors	Ø	Ø		Ø
	noise, odour, litter	Ø	Ø	Ø	Ø
	ionising radiation	Ø	Ø		
	waste (incl. radioactive waste)	Ø	Ø		Ø

There are several others serious impacts than only GWP

> All effects can be aggregated to one indicator



The whole picture

Conclusion:

- Most important aspect of agrofuels: cultivation of biomass
- About 40% of environmental impacts of transport services are infrastructur-related
- Maximal reduction has Biodiesel from recycled plant oil: 40%
- Or with other words: driving a car with Biodiesel from recycled plant oil still cause 60% of environmental impacts.



Conclusions on agrofuels from an environmental point of view

- Renewable fuels can help to save the climate, but they are never climate neutral
- Many agrofuels have higher total environmental impacts than fossil fuels
- The type of biomass is more important than the type of fuel
- The use of waste-products for fuel-production makes sense
- Agrofuels cannot reduce the environmental impacts from important non-fuel emissions (e.g. infrastructure)



Improvement options

- Environmental sound production patterns for biomass balanced between intensive and extensive production (low input -high yield)
- High conversion efficiency and valuable by-products
- Don't hope on miracles like plants growing without nutrients, water and soil (Jatropha)
- > Don't optimize only one parameter
 - Algae with high yield but complex infrastructure
 - >BtL (broad range of biomass but flimsy conversion yield)



Legislative status in Switzerland

- Tax reduction for renewable fuels
 - Cradle to grave LCA one prerequisite
 - 40% GWP reduction
 - <125% of overall environmental impacts (UBP) than fossil reference
- Data provision by importers or producers of fuels in a questionnaire
- Simplified quick check (<u>www.sqcb.org</u>)
- Common background database and methodology: ecoinvent v2.0



Swiss regulation compared with EU Renewable Energy Directive (RED)

- Full life cycle included in calculation
- Scientific background from peer-reviewed LCA
- Coverage of several environmental impacts
- Consistent allocation rules mainly based on economic thinking
- 40% reduction over full life cycle compared to
 35% reduction in fuel production and use only



Thank you for your attention!

Publications:

- LCA of Bioenergy Products (<u>http://www.esu-services.ch/bioenergy.htm</u>)
- LCA of Biomass-To-Liquid fuel production <u>www.esu-services.ch/renew.htm</u>
- LCA of Biomass-To-Liquid fuel use (<u>www.esu-services.ch/btl</u>)
- LCA discussion forum on future biofuels
 <u>www.lcainfo.ch/DF/DF36/Program.htm</u>

Niels Jungbluth jungbluth@esu-services.ch

www.esu-services.ch

ESU-services Ltd., Uster, Switzerland

Page 19

www.esu-services.ch



Why a boom of biofuels?

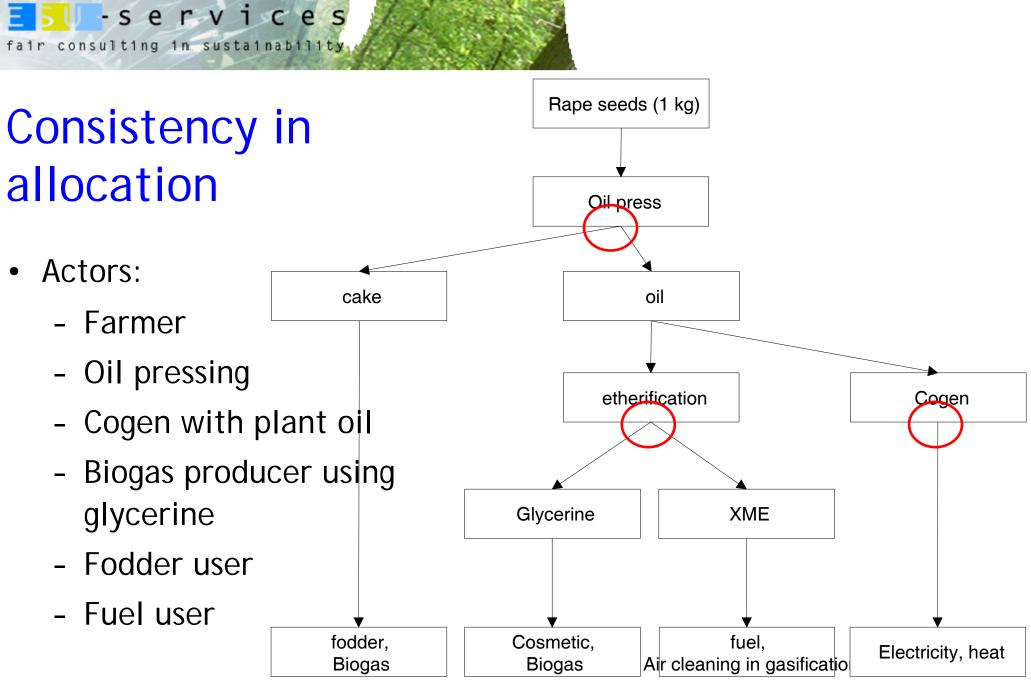
- Climate protection, because carbon neutral
- Environmentally friendly, because natural production
- Resource protection, because renewable
- Independence from criminal crude oil countries
- Benefits for local economy
- Fits in the business model of car manufacturers
- Good application for genetically modified organisms

➢ Everyone is happy ☺



Summary on LCA methodology

- Life cycle assessment (LCA) is for quantifying the environmental impacts of products and services
- The focus of an investigation is from the extraction of resources to the final disposal. (from "cradle-to-grave")
- Reliable, transparent and consistent LCI data are crucial for such analyses.



Page 22

www.esu-services.ch



Main couple products in life cycle of biofuels

- First use second use (e.g. used cooking oil that is sold)
- by-product as raw material for which disposal is necessary and paid
- Biomass production (straw grains)
- Fuel conversion
 - oil cake
 - XME glycerine
 - Product fertilizer
 - Biofuel waste treatment service, proteins, etc.
- Biomass combustion (heat electricity)
- Indirect effects (driver biofuel harvested crop e.g. food)



Problems of energy allocation

- Impacts are fully allocated to second life cycle, e.g. old plant oils
- Energy forms might differ (fuel, heat, electricity)
- Energy not always a good descriptor, e.g. of waste treatment services, fertilizers production, etc.
- High water content will give low value even if other good properties, e.g. fertilizer



Land use change: Clear cutting of primary forests

- Agricultural area is increased by clear cutting
- Land transformation leads to CO₂ emissions from soil and biomass
- Loss of biodiversity
- CO₂ from land transformation accounts for about
 90% of Brazil CO₂ emissions

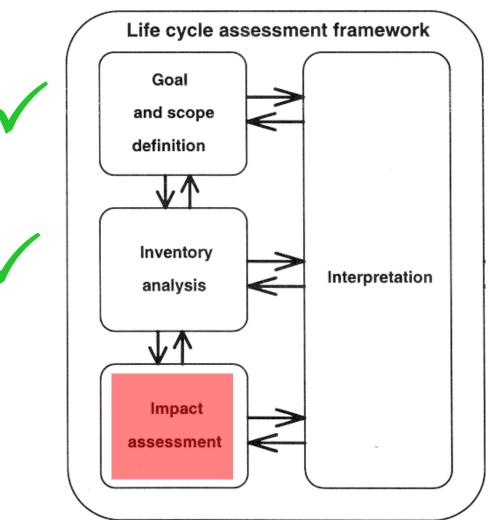



Principle of investigation

- Increase in agricultural area for the production in the reference year?
- Emissions per m² of clear cut land?
- Allocation of emissions between wood production and stubbed land
- Stubbed land assumed the main driver
- New elementary flow "CO₂, land transformation" as used by IPCC for different possibilities of analysis
- No indirect effects double counting in a database!



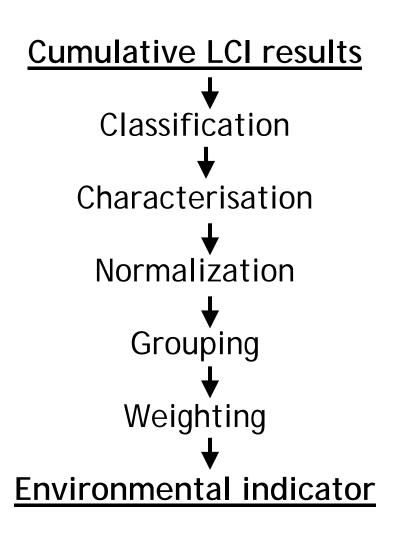
ISO standard 14040: LCIA





Page 27

Life Cycle Impact Assessment (LCIA)



Example: CO_2 , CH_4 : Greenhouse gases, Global warming potential (GWP) $CO_2=1$; $CH_4=23$ kg CO_2 -equivalent. GHG-emission Europe: 6.5 Mia. t CO_2 -eq.

Sorting and ranking

Aggregation based on weighting principles



GWP is one environmental effect...

... others serious effects are:

- photochemical oxidation
- acidification
- eutrophication
- ozone layer depletion
- human toxicity
- fresh water toxicity
- marine aquatic toxicity
- land competition
- abiotic depletion

All effects can be aggregated:

- Eco-indicator 99
- Ecological Scarcity 2006 or UmweltBelastungsPunkte



BTL-fuel study

- Goal: assess total environmental impacts of different <u>synthetic</u> fuel pathways and conversion concepts
- Investigated BTL-fuels:
 - Miscanthus
 - Straw
 - Wood (Poplar / Salix) and from forest



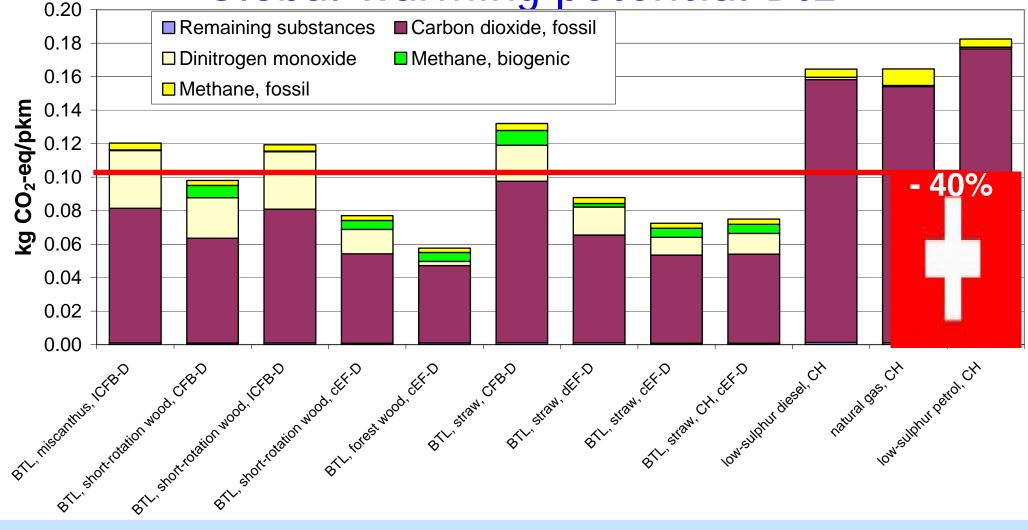




www.esu-services.ch



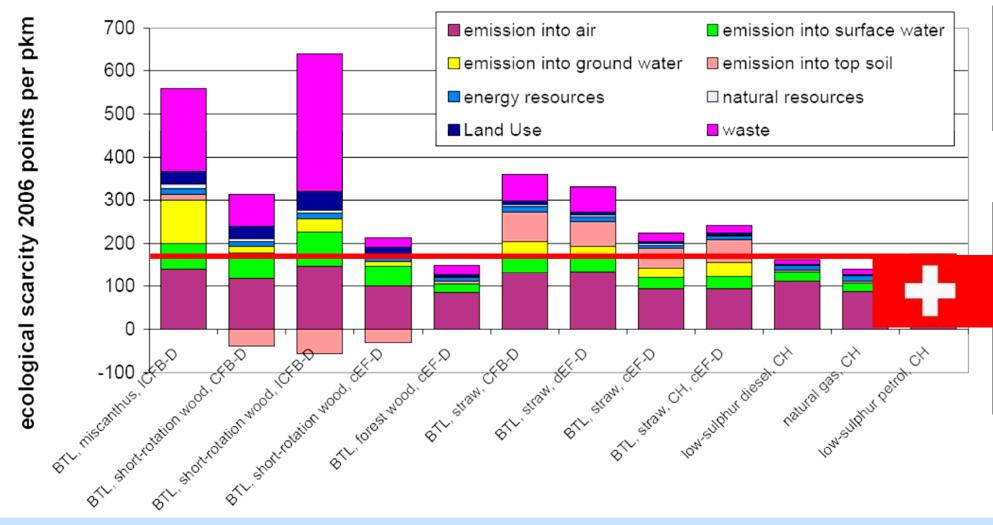
Global warming potential BtL



 \succ GWP reduction between 28% and 69% \rightarrow lower than what has been assumed so far

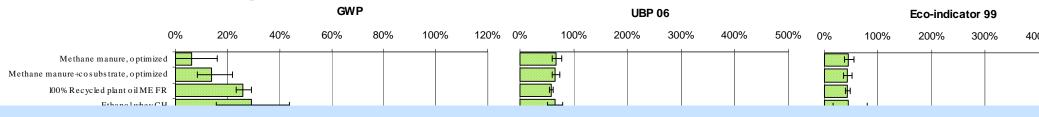
E - S E F V I C E S fair consulting in sustainability

The whole picture: BtL overall env. impact



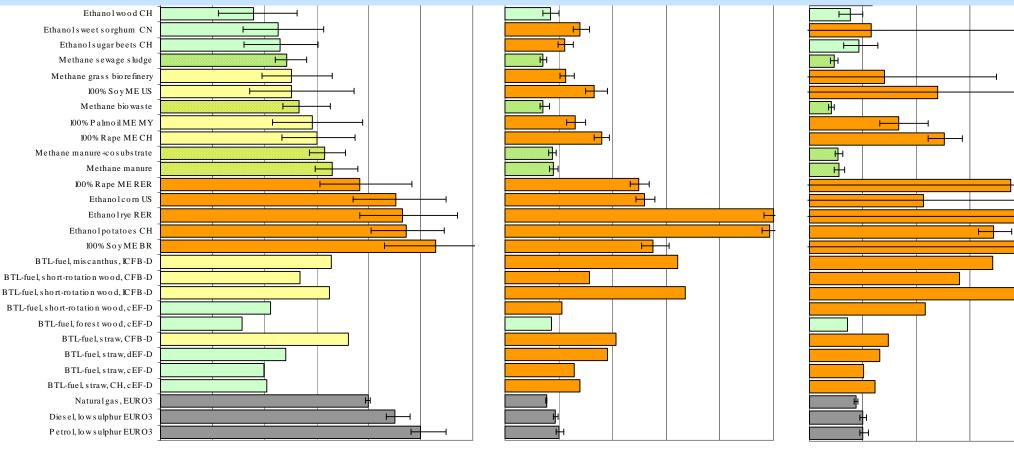
Big differences between the production routes of the same biomass type

Comparison of all renewable fuels



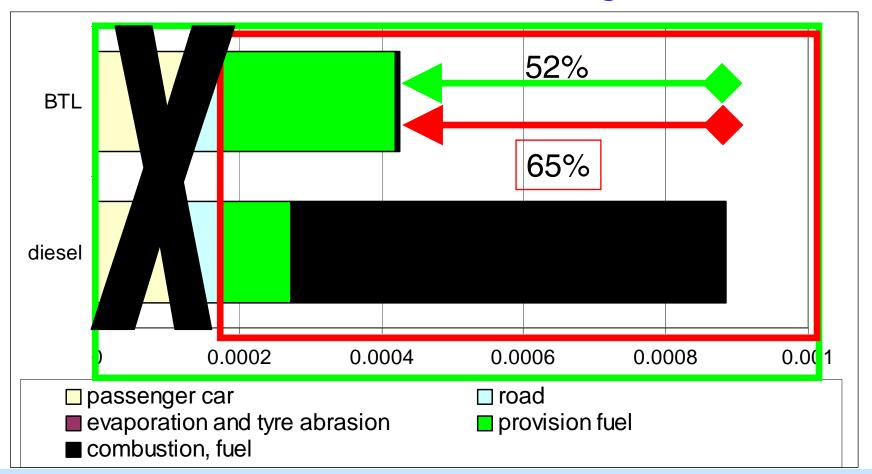
> No clear advantage nor disadvantage of BTL compared to other agrofuels

Type of biomass resource is most important for each type of fuel





GWP reduction of agrofuels



Neglecting parts of the life cycle leads to different conclusions concerning reduction potentials expressed as a percentage



Again: How much better are renewable fuels?

- Sorry, no easy answer... ⊗
- Environmental performance depends on:
 - Scope of investigation
 - Choice of environmental indicators
 - Type & cultivation of biomass
 - Efficiency of conversion
 - Impacts of associated infrastructure as streets, manufacture of cars, etc.



How far can I get with fuel from

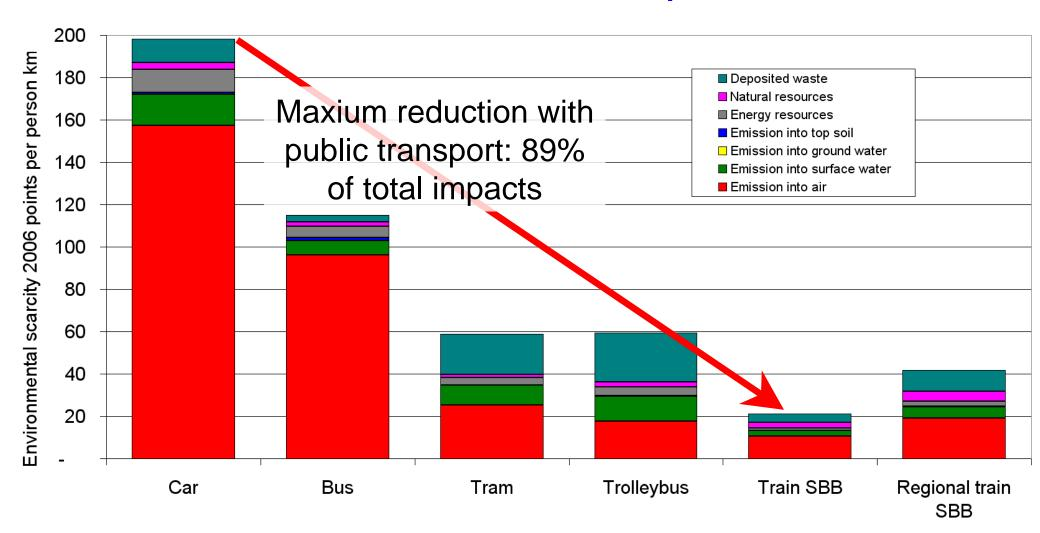




- Depending on the car: 5'000 30'000 km per soccer field
- By bicycle and food: 12'500 km (veal), 65'000 km (wine), 400'000 km (wheat), 600'000 km (potatoes)



Real alternatives to petrol?



Page 37

www.esu-services.ch



Recommendations for mobility

- 1. Use bicycle or public transport
- Drive a car with suitable number of seats and space for loading (→ Carsharing)
- 3. Buy a car with low fuel consumption
- 4. Drive with fuels from waste
- Other agrofuels with proof of origin and possibly a label